
fortiss

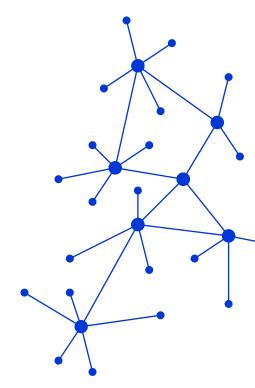


CHROMOSOME

A Modular Middleware for Cyber-physical Systems

Michael Geisinger

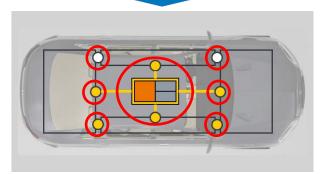
fortiss GmbH An-Institut Technische Universität München



Observation

- Technical systems consist of more and more individual controllers
- Example: Modern cars
 - Up to 70 electronic control units (ECU) in a premium segment car
- Challenges:
 - 1. How to reduce the complexity of such systems w.r.t. hardware?
 - How to design software for such systems independent of the concrete hardware?





[©] RACE Project



Facing the Challenges

- Hardware: Modular hardware platform
 - Not focus of this talk
 - For more information, see for example RACE project: <u>http://www.projekt-race.de/</u>
- Software: Modular middleware platform
 - Focus of this talk
 - Middleware must satisfy various requirements
 - For more information, see CHROMOSOME project: <u>http://chromosome.fortiss.org/</u>

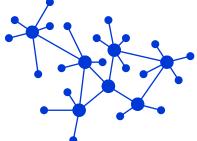






Software Design Requirements (1/4)

- Individual parts should be able to be exchanged without touching the other parts of the system (e.g., software update, addition of new functionality)
 → Component-based design
- Sending data to a component on the other end of the system should "feel" the same than sending data to a "nearby" component (i.e., developers don't want to care about the concrete topology)
 - \rightarrow Abstraction of communication



Software Design Requirements (2/4)

It must be possible to state the maximum latency of data transmission between components (e.g., airbag triggering)
 → Real-time capability




- 4. Critical components (e.g., ABS in a car) must execute next to uncritical components (e.g., infotainment) without influencing each other
 - \rightarrow Mixed criticality support, isolation



fortiss

Software Design Requirements (3/4)

- It must be possible to execute the components on many different target platforms with different operating systems (OS) (e.g., microcontrollers / PCs with real-time OS / embedded OS)
 - \rightarrow Target platform abstraction
 - → Support for cyber-physical systems (CPS)*



 *From Wikipedia [1]: "A cyber-physical system (CPS) is a system of collaborating computational elements controlling physical entities. [...] Unlike more traditional embedded systems, a full-fledged CPS is typically designed as a network of interacting elements with physical input and output instead of as standalone devices."

[1] http://en.wikipedia.org/wiki/Cyber-physical_system



Software Design Requirements (4/4)

- For maximum use, the system should be applicable to different domains such that devices of these domains can cooperate (e.g., automotive, automation, multimedia, ...)
 - \rightarrow Multi-domain support

(automotive domain is just an example here)



Software Stack for Realization of Requirements




Application(s)

- Component-based design
- → Platform-independent implementation based on middleware abstraction



Middleware (XME runtime system)

- Abstraction of communication
- Real-time capability
- *Mixed criticality support*
- Multi-domain support
- Target platform abstraction



Target platform(s)

- Operating system
- Target hardware
- → Platform-specific functionality and features



What is a Middleware?

• From Wikipedia [2]:

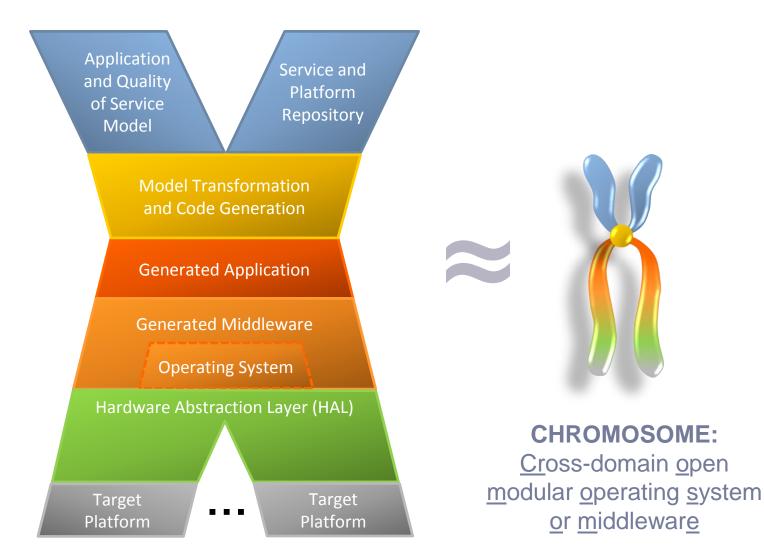
"Middleware is computer software that **provides services** to software applications beyond those available from the operating system. [...] The term is most commonly used for software that **enables communication** and **management of data** in distributed applications."

- → Basically an "add-on" to a system to provide a higher level of (programming) abstraction for software developers
- → Located in between the application and the operating system (hence the name "middleware")

[2] http://en.wikipedia.org/wiki/Middleware



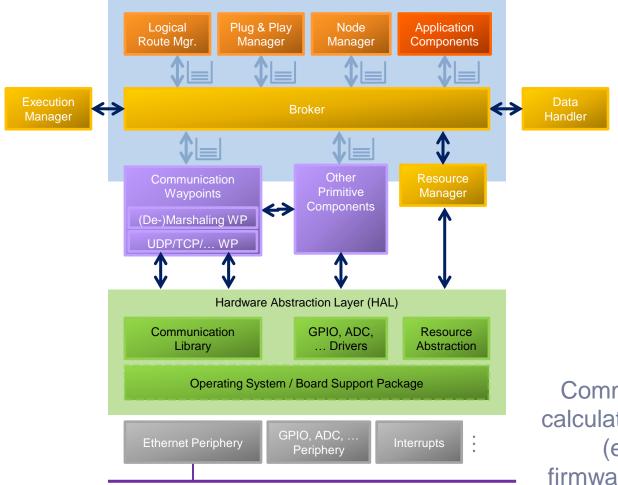
CHROMOSOME Architecture




fortiss

München, 2013-06-24

Architecture of a CHROMOSOME Node





Node:

Communication participant with calculation and storage capabilities (e.g., software process, firmware on embedded controller)

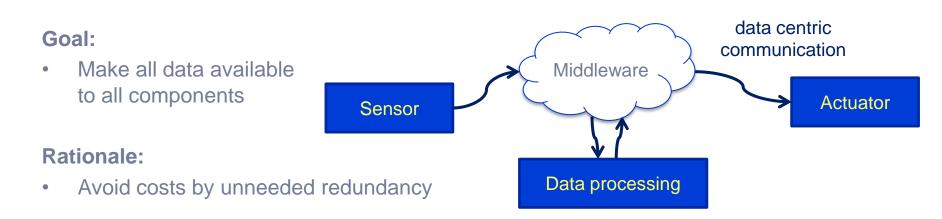


Basic Functions

- Data centric communication: Decoupling of sender and receiver
- Modeling: Model-driven design of the application
- *Platform support:* Customizable support for various platforms
- *Plug & Play:* Dynamic reconfiguration at runtime
- *Real-time capability:* Event or time driven model of execution
- *Open source:* Free licensing model (Apache License Version 2.0)
- http://chromosome.fortiss.org/



Data Centric Communication



Realization:

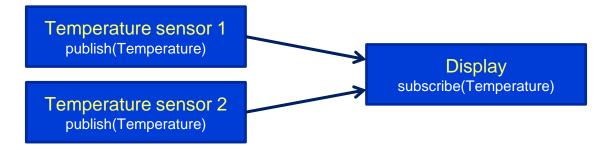
Decoupling of sender and receiver
 → <u>Data centric communication</u>

Concepts:

- <u>Topic:</u> Data type with assigned semantics and fixed structure (e.g., temperature, velocity, voltage, pressure)
- *Publication:* Intent to send data of a given *topic*
- <u>Subscription:</u> Request to receive data of a given topic
- 13 CHROMOSOME: A Modular Middleware for Cyber-physical Systems © fortiss



Data Centric Communication Example





Attribute Support for Topics (1)

Goal:

• Allow selective filtering of data at the transport layer

Realization:

- Annotation of data with additional properties
 → <u>Attributes</u> (a.k.a. meta data)
- Definition of a simple ontology for attributes



Concepts:

- <u>Attributes:</u> Key/value pairs for exact specification of data properties (e.g., timestamp, accuracy, confidence, source)
 - Annotation: Specification of meta data for a publication
- <u>Filtering</u>:

.

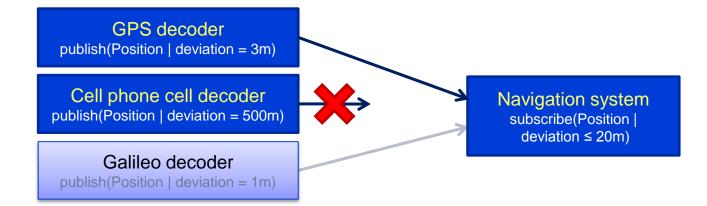
Specification of data acceptance criteria for subscriptions

fortiss

Attribute Support for Topics (2)

Example:

• *deviation* is an attribute of topic *Position*





Static and Dynamic Systems

- On resource constrained systems, the middleware can be statically configured and only contains predefined functions \rightarrow Suitable for "small" target systems
- On less resource constrained systems, aspects like plug & play allow dynamic reconfiguration at runtime \rightarrow Flexibility
- Model-driven tooling allows to select the appropriate variant: → CHROMOSOME Modeling Tool



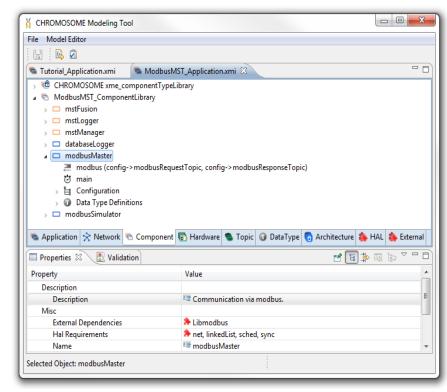
CHROMOSOME Modeling Tool

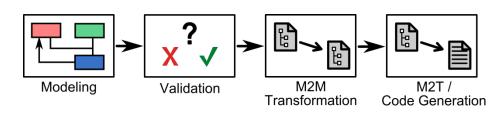
Goal:

- Describe applications via models
- Reusable models for component types, data types (topics), ...
- Generate stub code
- Configure application
- Generate build system

Realization:

 Eclipse Modeling Framework based rich client application

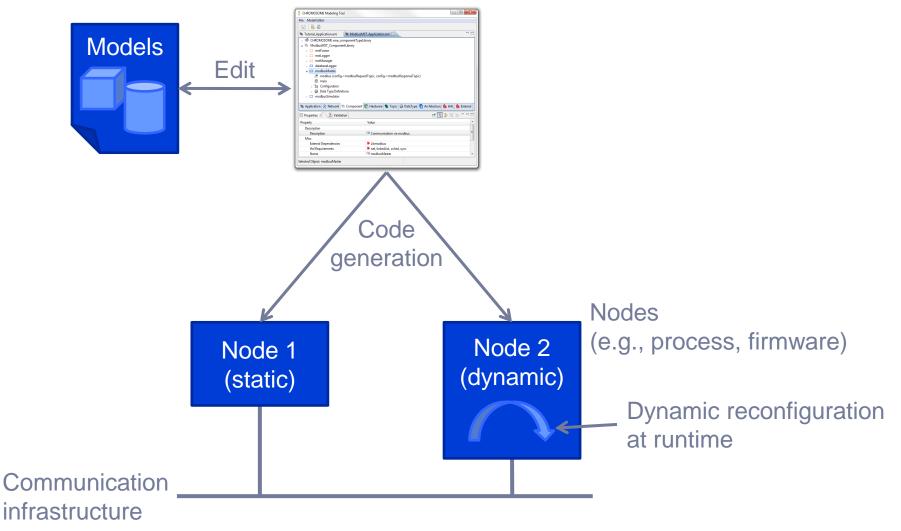




Live Demo

fortiss

Complete Workflow





Platform Support


- Linux (PC 32bit/64bit): primary, released
- Windows (PC 32bit): secondary, released
- FreeRTOS (ARM 16/32bit): not yet released
- Contiki (AVR 8bit): experimental
- PikeOS: internal only



fortiss


Embedded Target Support

• Platforms:



fortiss

- Texas Instruments ARM Cortex M3 (Stellaris LM3S8962)
- ST Microelectronics ARM Cortex M3 (STM32F10xxx)
- Operating system: FreeRTOS





Plug & Play

Goal:

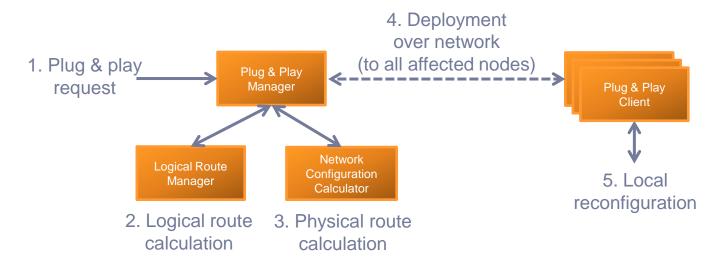
• Dynamic addition/removal of components at runtime

Rationale:

Applications need to be updated or extended while in use

Realization:

• Plug & Play Manager and related components in the middleware





Real Time Capability

Goal (initial implementation):

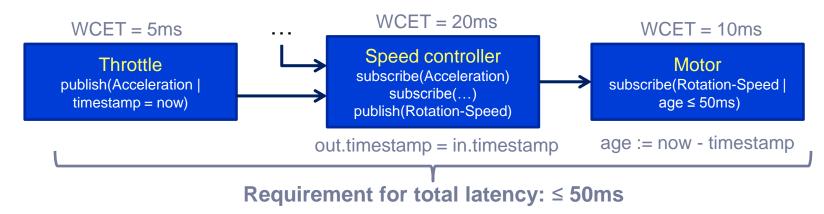
 Realization of specified end-to-end latency by real-time scheduling on a real-time capable platform (e.g., PikeOS or FreeRTOS)

Rationale:

• Prototype for real-time critical implementations

Realization:

• Specification of real time requirements via attributes





CHROMOSOME: A Modular Middleware for Cyber-physical Systems © fortiss

Current release (v0.3) as of May 29, 2013

CHROMOSOME is open source software

- Model-driven static configuration of runtime system
- Platform abstraction for Linux and Windows
- 40-page introduction and tutorial included

Availability of CHROMOSOME

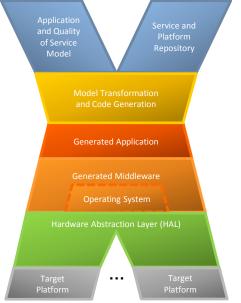
Installation instructions: see tutorial

<u>http://chromosome.fortiss.org/</u>

Download at

24

Next release planned for end of June



München, 2013-06-24

Evolution of CHROMOSOME

- CHROMOSOME is still in development; new features are added over time
- By providing an open platform, we expect community contributions
- Community extension can deliver additional benefits to existing applications when combined with each other (compare Smartphone apps)
- If you are interested, you are welcome to try it out!



Image: Kigoo Images / pixelio.de



Contact information // Michael Geisinger

fortiss GmbH

An-Institut Technische Universität München Guerickestraße 25 • 80805 München • Germany tel: +49 89 3603522 513 mail: michael.geisinger@fortiss.org fax: +49 89 3603522 50 web: www.fortiss.org