



# Analysis (II) Modular Performance Analysis (Real-Time Calculus)

#### Kai Huang



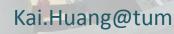
# Outline

- Timing analysis in general
- Real-Time Calculus

1/2/2014

MPA



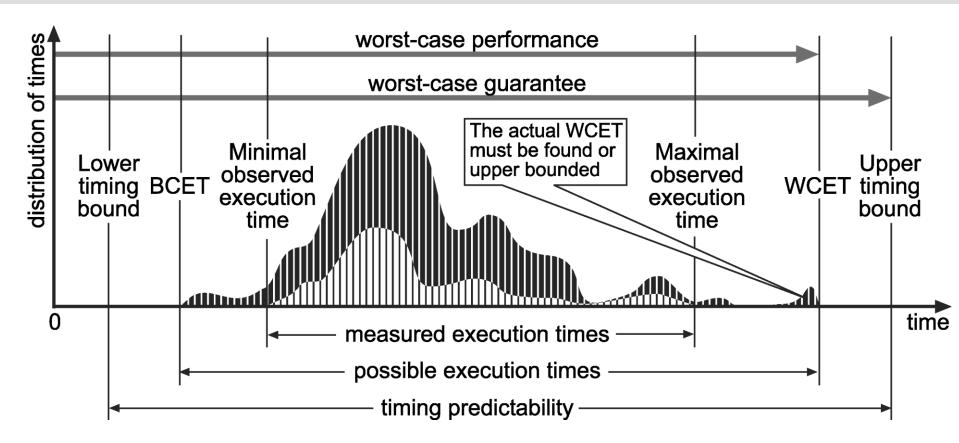




# **Timing Analysis Overview**

2

1/2/2014

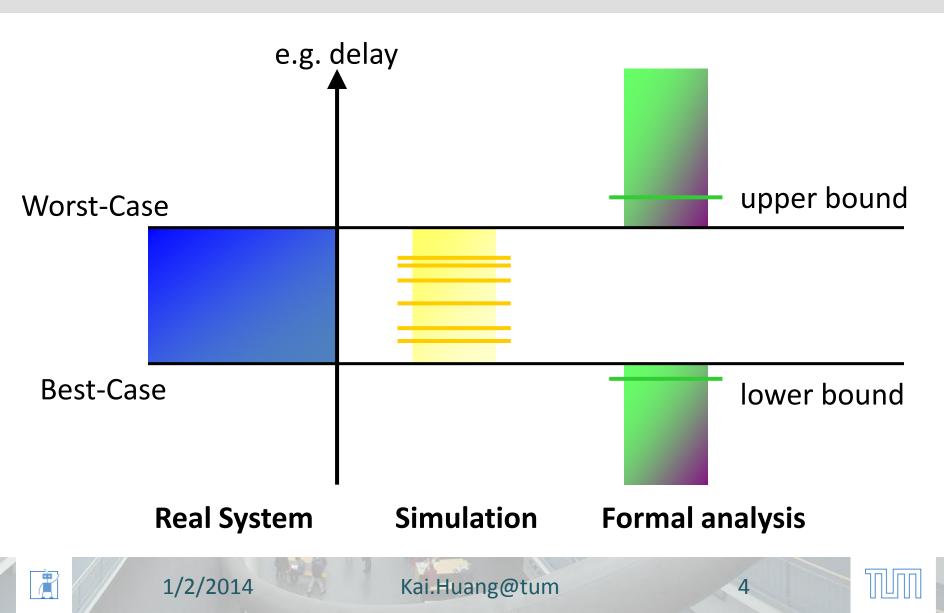


R. Wilhelm, J. Engblom, A. Ermedahl, N. Holsti, S. Thesing, D. Whalley, G. Bernat, C. Ferdinand, R. Heckmann, T. Mitra, F. Mueller, I. Puaut, P. Puschner, J. Staschulat, and P. Stenstr "om. The worst-case execution-time problem—overview of methods and survey of tools. ACM Trans. Embed. Comput. Syst., 7(3):1–53, 2008

3



#### **Formal Analysis vs. Simulation**



# **Analysis and Design**

#### Embedded System = Computation + Communication + Resource Interaction

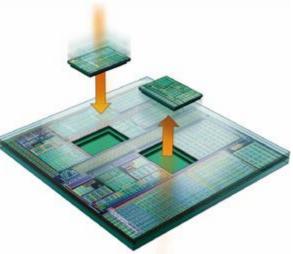
#### Analysis:

Infer system properties from subsystem properties.

#### Design:

1/2/2014

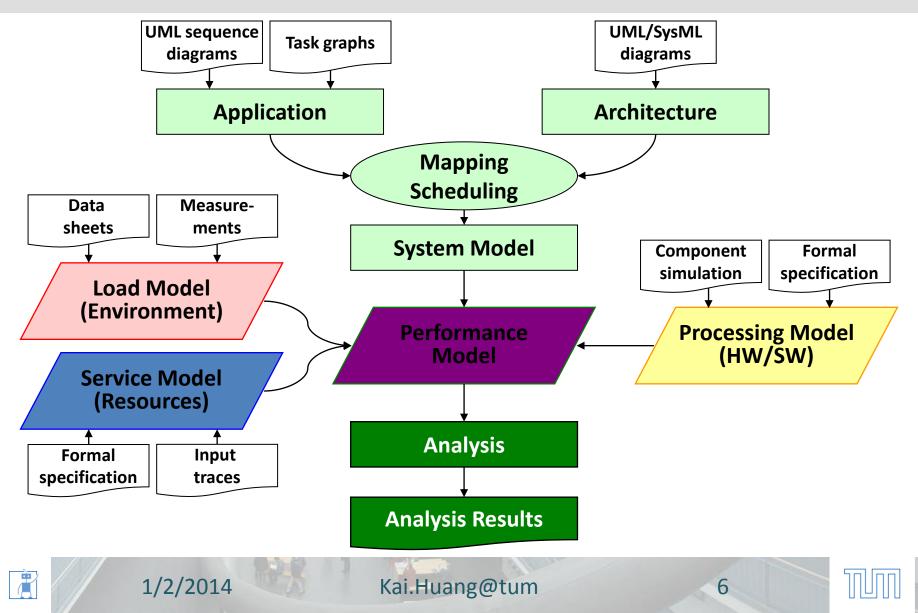
Build a system from subsysten while meeting requirements.





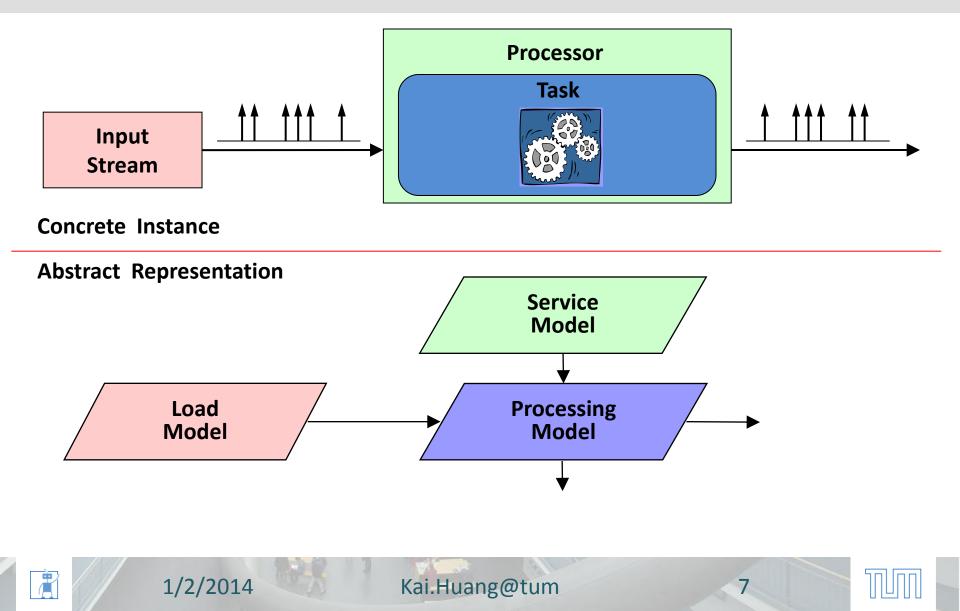
5

#### **Modular Performance Analysis**



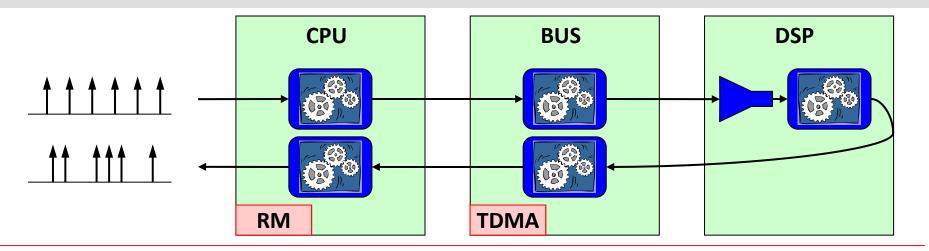


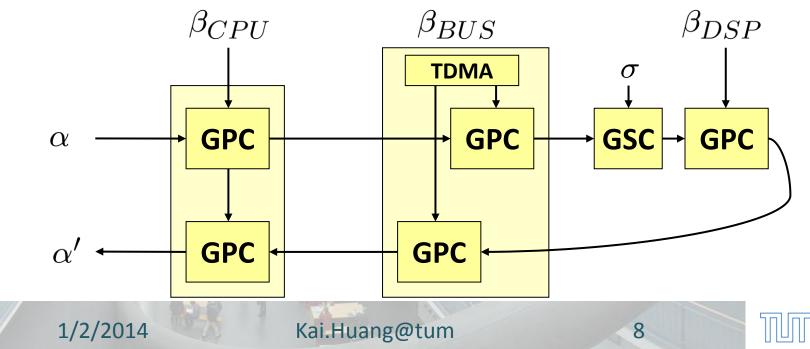
#### **Abstract Models for Performance Analysis**





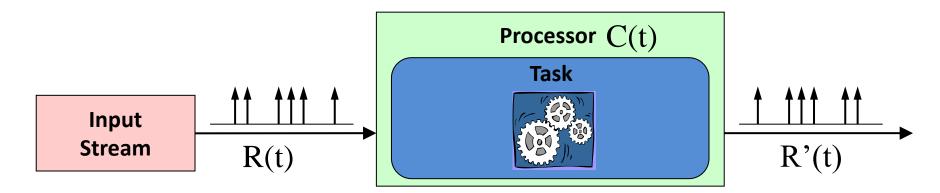
#### **Modular System Composition**







#### **Abstract Models for Performance Analysis**

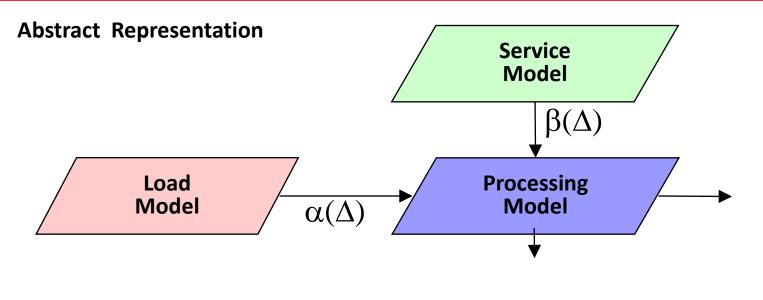


Kai.Huang@tum

9

#### **Concrete Instance**

1/2/2014



# Outline

- Timing analysis in general
- Real-Time Calculus

1/2/2014

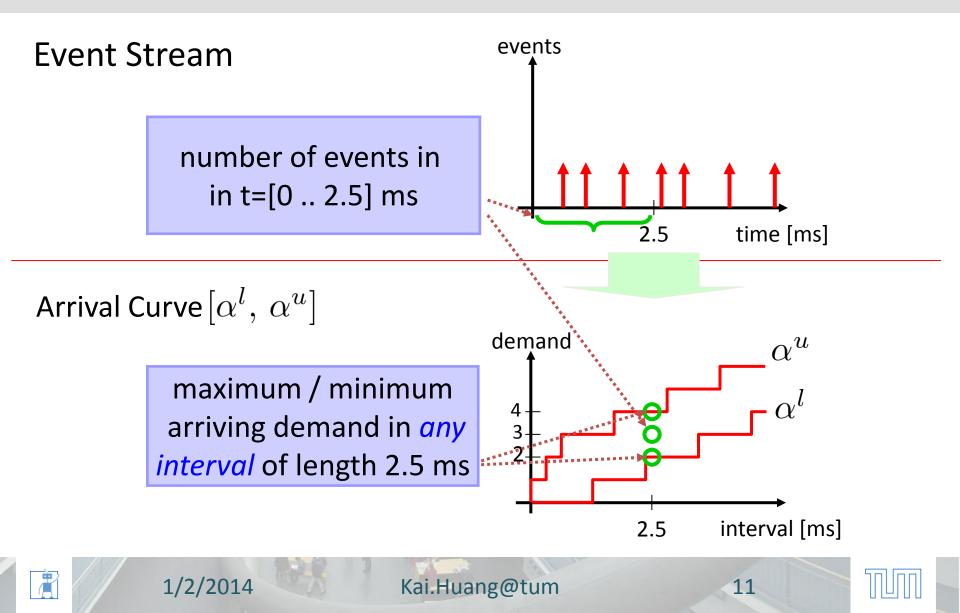
MPA



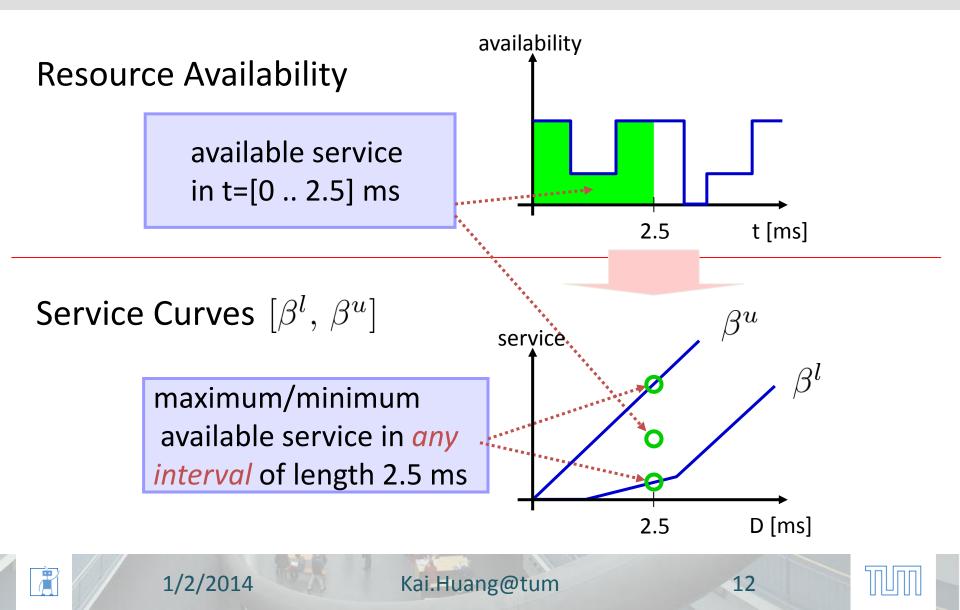




#### **Event Stream Model: Arrival Curves**

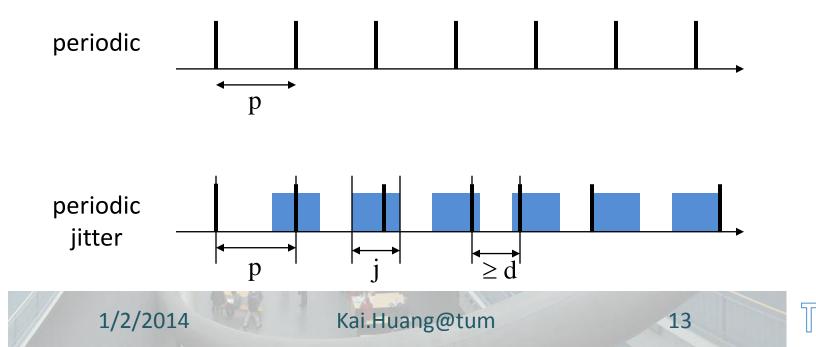


### **Service Model (Resources)**

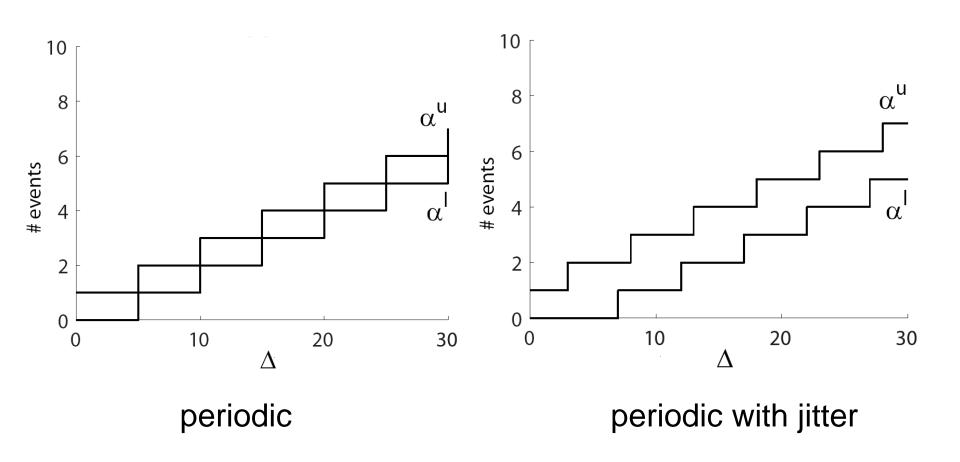


### **Example 1: Event Arrival Model**

A common event pattern that is used in literature can be specified by the parameter triple (p, j, d), where p denotes the period, j the jitter, and d the minimum inter-arrival distance of events in the modeled stream.



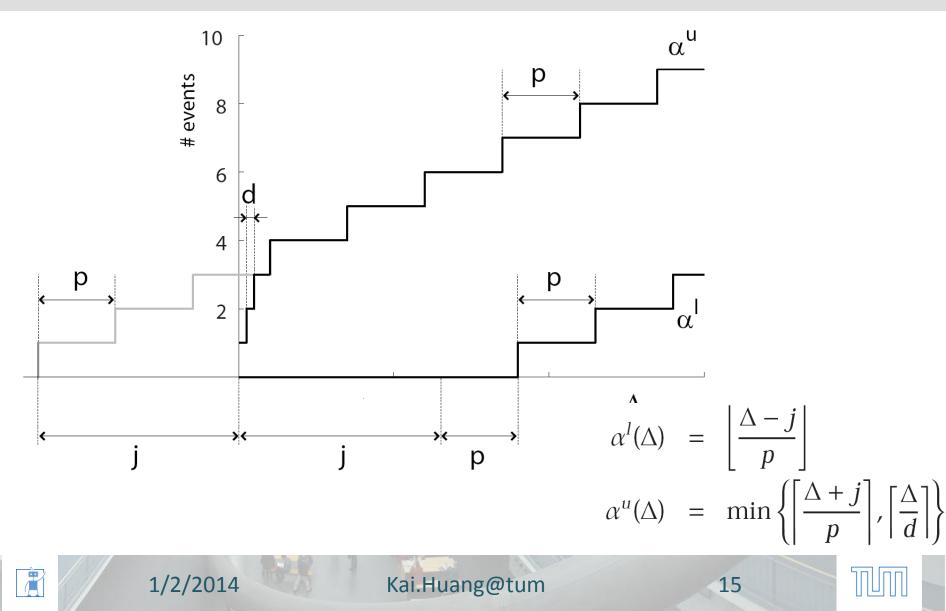
### **Example 1: Periodic (with Jitter)**



1/2/2014

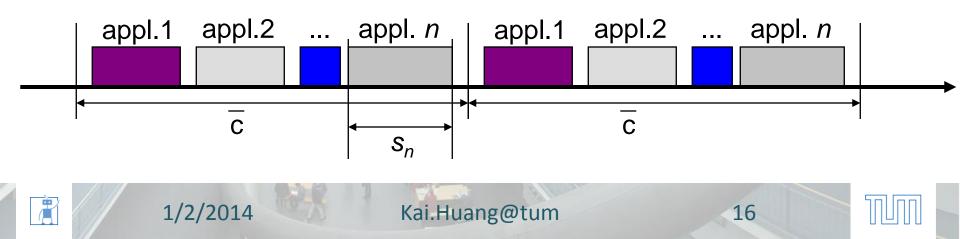


### Example 1: (p, J, d) model



### **Example 2: TDMA Resource**

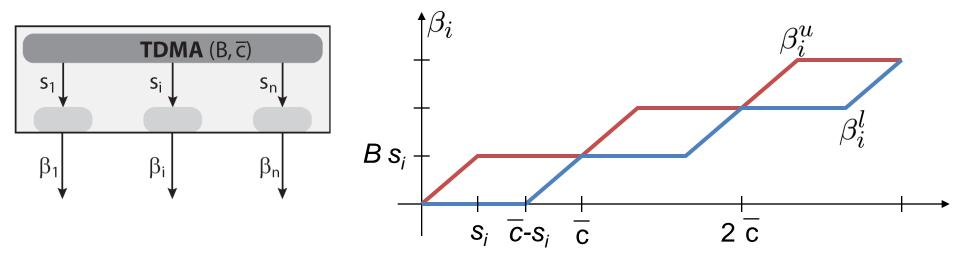
- Consider a real-time system consisting of *n* applications that are executed on a resource with bandwidth *B* that controls resource access using a *TDMA policy*.
- Analogously, we could consider a distributed system with n communicating nodes, that communicate via a shared bus with bandwidth B, with a bus arbitrator that implements a TDMA policy.
- TDMA policy: In every TDMA cycle of length , one single resource slot of length s<sub>i</sub> is assigned to application i.



#### **Example 2: TDMA Resource**

1/2/2014

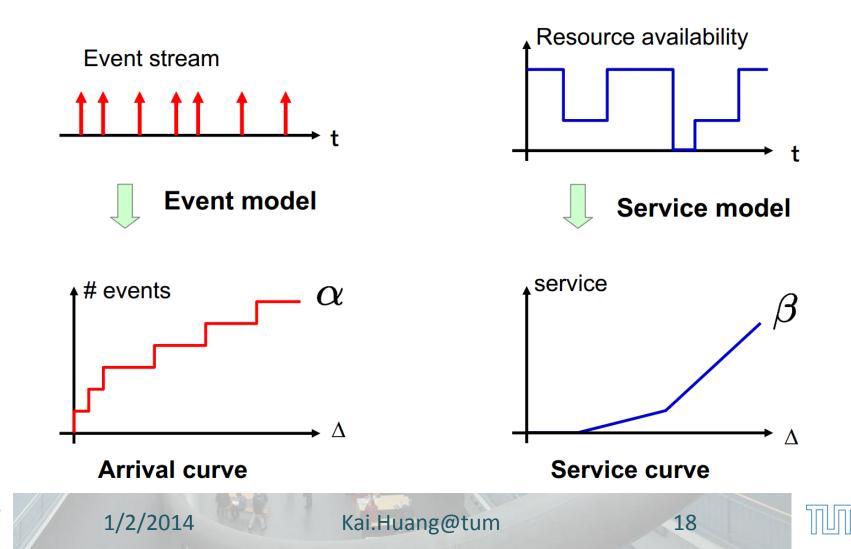
Service curves available to the applications / node i:



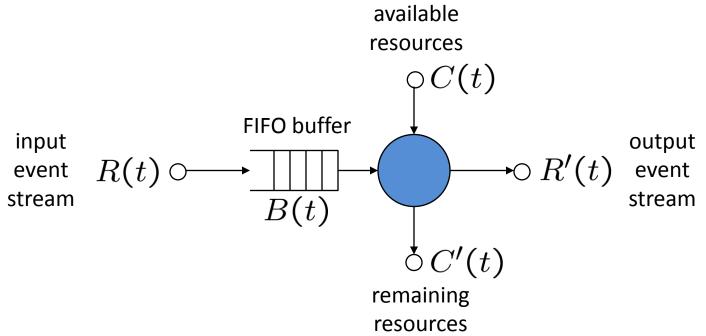
$$\beta_i^l(\Delta) = B \max\{\left\lfloor\frac{\Delta}{\overline{c}}\right\rfloor s_i, \Delta - \left\lceil\frac{\Delta}{\overline{c}}\right\rceil (\overline{c} - s_i)\}$$
$$\beta_i^u(\Delta) = B \min\{\left\lceil\frac{\Delta}{\overline{c}}\right\rceil s_i, \Delta - \left\lfloor\frac{\Delta}{\overline{c}}\right\rfloor (\overline{c} - s_i)\}$$

#### **Event and Resource Models**

Real-Time Calculus (RTC) [Thiele et al. 2000]



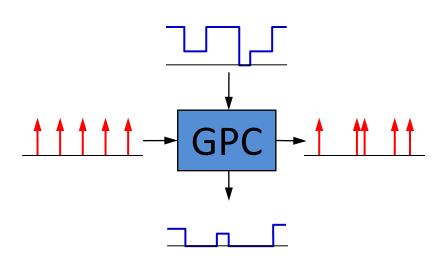
### **Greedy Processing Component (GPC)**



#### • Examples:

- computation (event task instance, resource computing resource [tasks/second])
- communication (event data packet, resource bandwidth [packets/second])

### **Greedy Processing Component**

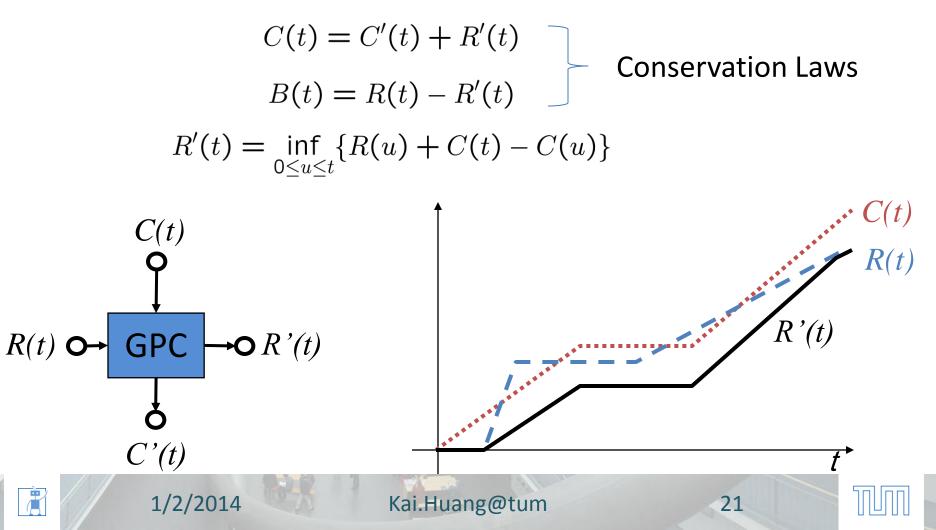


1/2/2014

- Behavioral Description
  - Component is triggered by incoming events.
  - A fully preemptable task is instantiated at every event arrival to process the incoming event.
  - Active tasks are processed in a greedy fashion in FIFO order.
  - Processing is restricted by the availability of resources.

# **Greedy Processing Component (GPC)**

If the resource and event streams describe available and requested units of processing or communication, then



### **Greedy Processing**

- For all times  $u \le t$  we have  $R'(u) \le R(u)$  (conservation law).
- We also have  $R'(t) \le R'(u) + C(t) C(u)$  as the output can not be larger than the available resources.
- Combining both statements yields  $R'(t) \le R(u) + C(t) C(u)$ .
- Let us suppose that  $u^*$  is the last time before t with an empty buffer. We have  $R(u^*) = R'(u^*)$  at  $u^*$  and also R'(t) $= R'(u^*) + C(t) - C(u^*)$  as all available resources are used to produce output. Therefore,  $R'(t) = R(u^*) + C(t) - C(u^*)$
- As a result, we obtain


1/2/2014

$$R'(t) = \inf_{0 \le u \le t} \{ R(u) + C(t) - C(u) \}$$

B(t)



#### **Abstract Models for Performance Analysis**

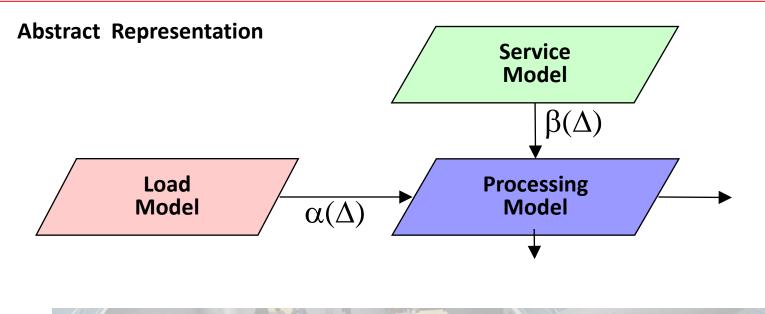


Kai.Huang@tum

#### **Concrete Instance**

1/2/2014

7

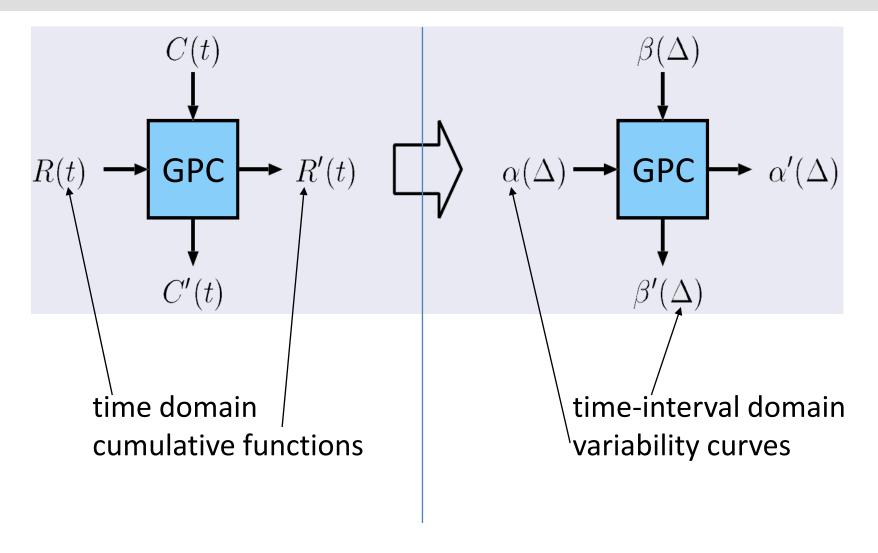




23

#### Abstraction

1/2/2014







#### **Some Definitions and Relations**

- $f \otimes g$  is called *min-plus convolution*  $(f \otimes g)(t) = \inf_{0 \le u \le t} \{f(t-u) + g(u)\}$
- $f \oslash g$  is called *min-plus de-convolution*  $(f \oslash g)(t) = \sup_{u \ge 0} \{f(t+u) - g(u)\}$
- For max-plus convolution and de-convolution:  $(f \overline{\otimes} g)(t) = \sup_{\substack{0 \le u \le t}} \{f(t-u) + g(u)\}$   $(f \overline{\otimes} g)(t) = \inf_{\substack{u \ge 0}} \{f(t+u) - g(u)\}$
- Relation between convolution and deconvolution

$$f \leq g \otimes h \Leftrightarrow f \oslash h \leq g$$

1/2/2014

#### **Arrival and Service Curve**

The arrival and service curves provide bounds on event and resource functions as follows:

$$\alpha^{l}(t-s) \leq R(t) - R(s) \leq \alpha^{u}(t-s) \quad \forall s \leq t$$

 $\beta^{l}(t-s) \leq C(t) - C(s) \leq \beta^{u}(t-s) \quad \forall s \leq t$ 

 We can determine valid variability curves from cumulative functions as follows:

$$\alpha^{u} = R \oslash R; \quad \alpha^{l} = R \overline{\oslash} R; \quad \beta^{u} = C \oslash C; \quad \beta^{l} = C \overline{\oslash} C$$

• One proof:

1/2/2014

$$\alpha^{u} = R \oslash R \Rightarrow \alpha^{u}(\Delta) = \sup_{u \ge 0} \left\{ R(\Delta + u) - R(u) \right\} \Rightarrow$$

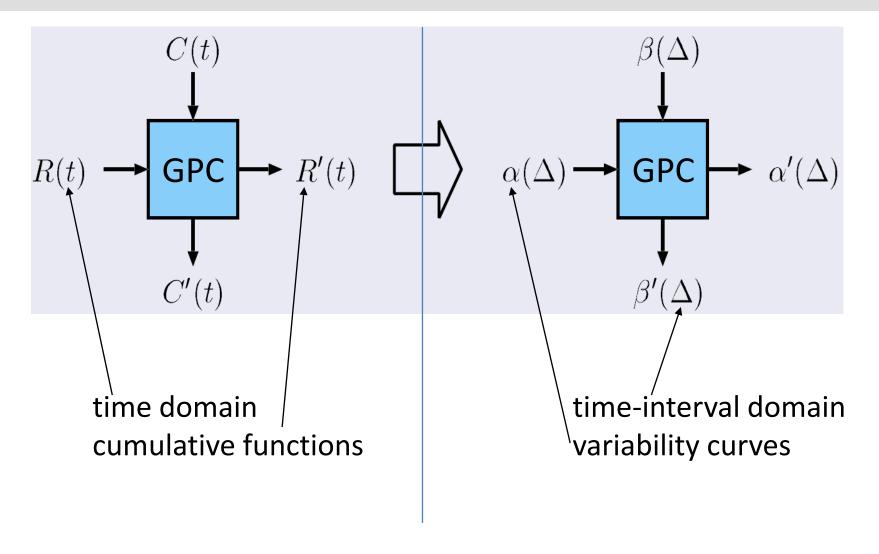
 $\alpha^{u}(\Delta) = \sup_{s \ge 0} \left\{ R(\Delta + s) - R(s) \right\} \Rightarrow \alpha^{u}(t-s) \ge R(t) - R(s) \quad \forall t \ge s$ 

Kai.Huang@tum

26

#### Abstraction

1/2/2014







# **The Most Simple Relations**

• The *output stream* of a component satisfies:

 $R'(t) \ge (R \otimes \beta^l)(t)$ 

The output upper arrival curve of a component satisfies:

$$\alpha^{u'} = (\alpha^u \oslash \beta^l)$$

The remaining lower service curve of a component satisfies:

1/2/2014

$$\beta^{l'}(\Delta) = \sup_{0 \le \lambda \le \Delta} (\beta^l(\lambda) - \alpha^u(\lambda))$$

# **Two Sample Proofs**

1/2/2014

$$R'(t) = \inf_{\substack{0 \le u \le t}} \{R(u) + C(t) - C(u)\}$$
$$\geq \inf_{\substack{0 \le u \le t}} \{R(u) + \beta^l(t - u)\}$$
$$= (R \otimes \beta^l)(t)$$

$$C'(t) - C'(s) = \sup_{0 \le a \le t} \{C(a) - R(a)\} - \sup_{0 \le b \le s} \{C(b) - R(b)\} =$$
  
=  $\inf_{0 \le b \le s} \{\sup_{0 \le a \le t} \{(C(a) - C(b)) - (R(a) - R(b))\}\}$   
=  $\inf_{0 \le b \le s} \{\sup_{0 \le a - b \le t - b} \{(C(a) - C(b)) - (R(a) - R(b))\}\}$   
 $\ge \inf_{0 \le b \le s} \{\sup_{0 \le \lambda \le t - b} \{\beta^{l}(\lambda) - \alpha^{u}(\lambda)\}\} \ge \sup_{0 \le \lambda \le t - s} \{\beta^{l}(\lambda) - \alpha^{u}(\lambda)\}\}$ 

Kai.Huang@tum

# **Tighter Bounds**

The greedy processing component transforms the variability curves as follows:

Kai.Huang@tum

$$\alpha^{u'} = [(\alpha^{u} \otimes \beta^{u}) \otimes \beta^{l}] \wedge \beta^{u}$$
  

$$\alpha^{l'} = [(\alpha^{l} \otimes \beta^{u}) \otimes \beta^{l}] \wedge \beta^{l}$$
  

$$\beta^{u'} = (\beta^{u} - \alpha^{l}) \overline{\otimes} 0$$
  

$$\beta^{l'} = (\beta^{l} - \alpha^{u}) \overline{\otimes} 0$$
  

$$[a^{l}, a^{u}]$$
  

$$[a^{l'}, a^{u'}]$$
  

$$[a^{l'}, a^{u'}]$$
  

$$[a^{l'}, a^{u'}]$$

 $[b^{l'}, b^{u'}]$ 

30

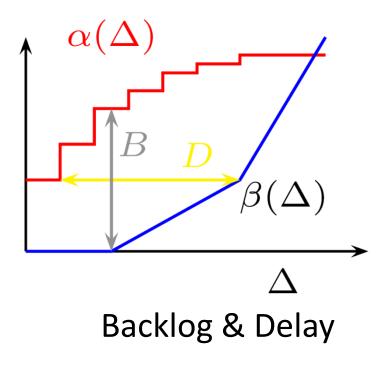
Without proof ....

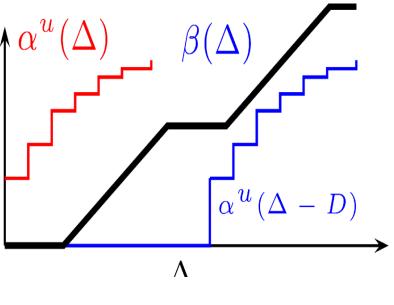
1/2/2014



#### **Performance Analysis Based on Arrival Curves**

Kai.Huang@tum





31

Schedulability

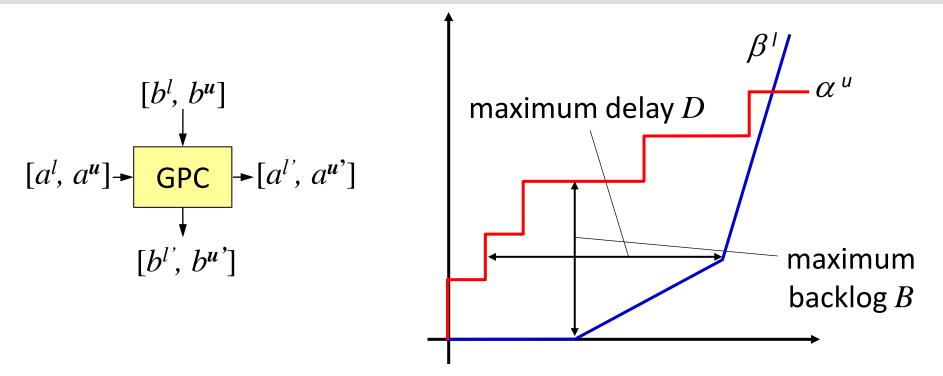
Close-form solution

1/2/2014

Modular and composition

#### **Delay and Backlog**

1/2/2014



 $B = \sup_{t \ge 0} \{R(t) - R'(t)\} \le \sup_{\lambda \ge 0} \{\alpha^u(\lambda) - \beta^l(\lambda)\}$  $D = \sup_{t \ge 0} \{\inf \{\tau \ge 0 : R(t) \le R'(t+\tau))\} \}$  $= \sup_{\Delta \ge 0} \{\inf \{\tau \ge 0 : \alpha^u(\Delta) \le \beta^l(\Delta+\tau)\} \}$ 

# **Proof of Backlog Bound**

$$B(t) = R(t) - R'(t) = R(t) - \inf_{\substack{0 \le u \le t}} \{R(u) + C(t) - C(u)\}$$

$$= \sup_{\substack{0 \le u \le t}} \{(R(t) - R(u)) - (C(t) - C(u))\}$$

$$\leq \sup_{\substack{0 \le u \le t}} \{\alpha^u(t - u) - \beta^l(t - u)\}$$

$$\leq \sup_{\substack{0 \le \lambda}} \{\alpha^u(\lambda) - \beta^l(\lambda)\}$$

$$= \max_{\substack{0 \le \lambda}} \max_{\substack{0 \ge \lambda}} \max_{\substack{0 \ge \lambda} \max_{\substack{0 \le \lambda}} \max_{\substack{0$$

# Outline

- Timing analysis in general
- Real-Time Calculus

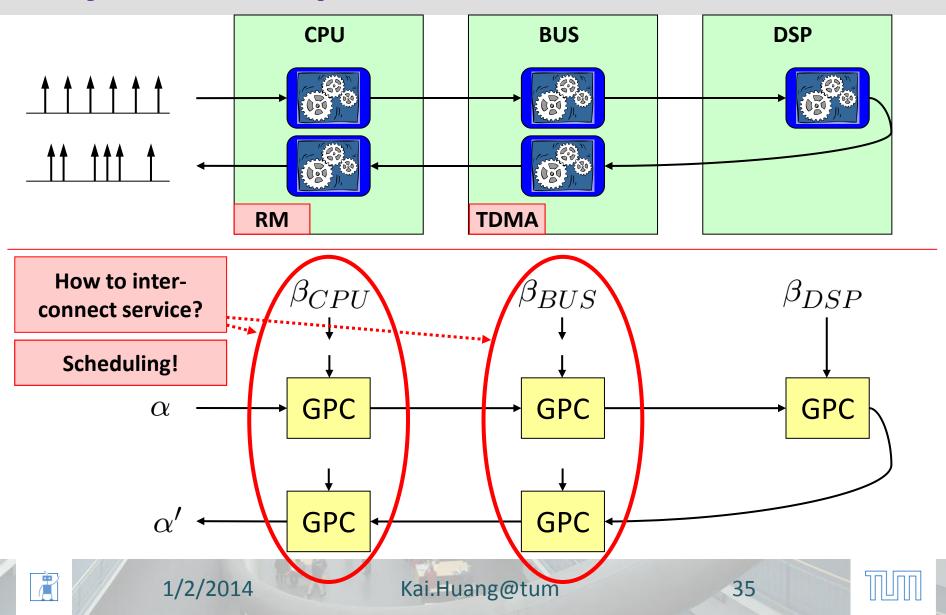
1/2/2014

Modular Performance Analysis

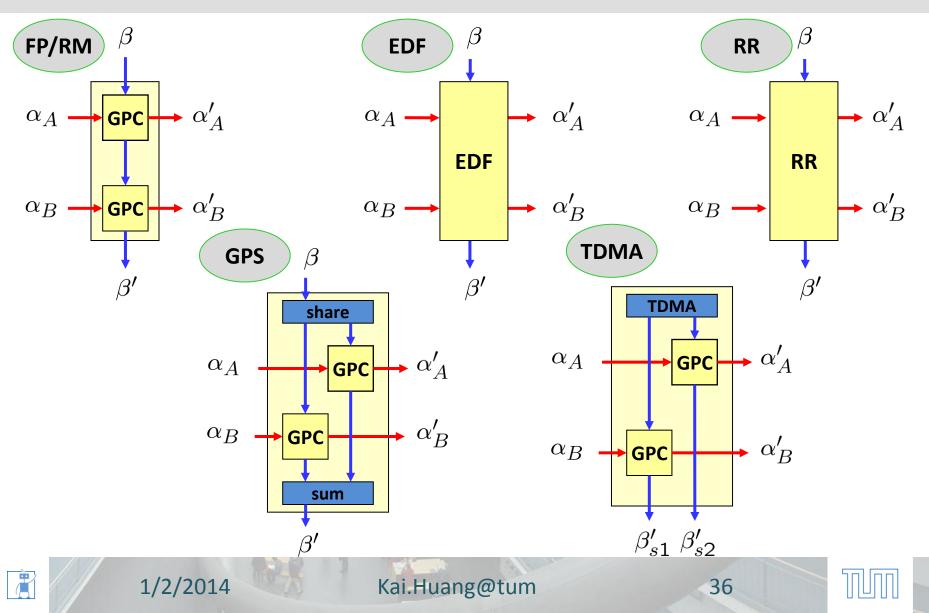




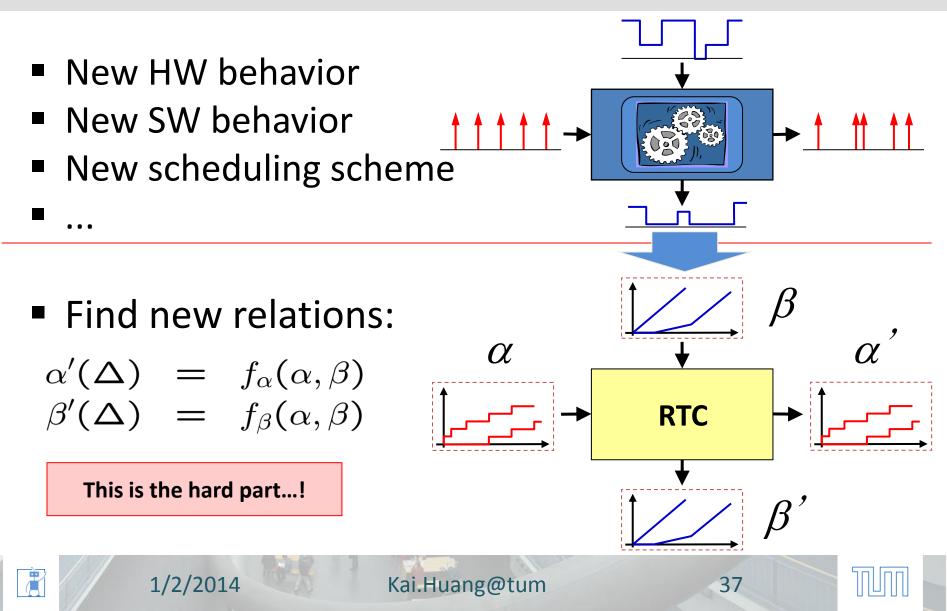
# System Composition



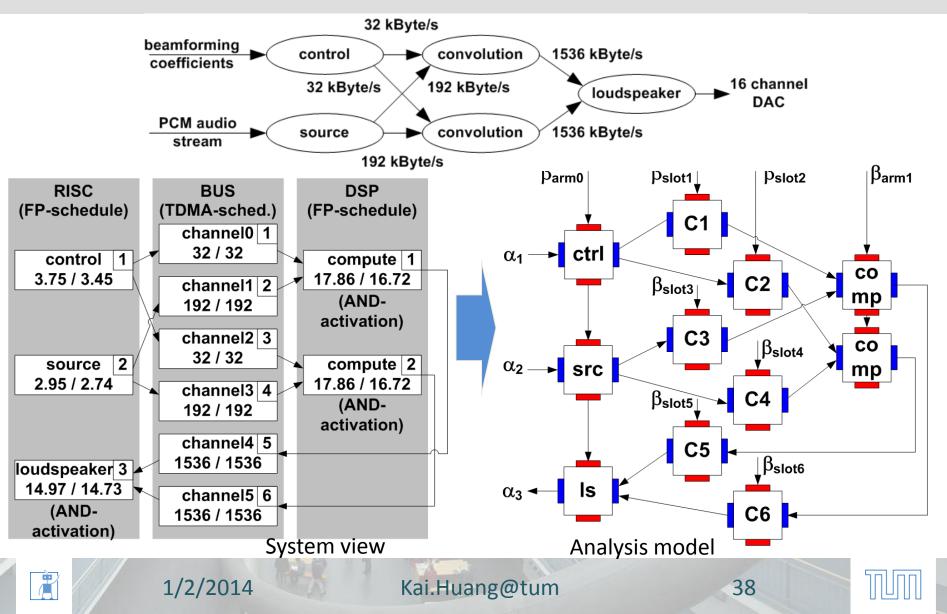
#### **Scheduling and Arbitration**



### **Extending the Framework**



# Wave Field Synthesis Example



# Wave Field Synthesis Example

 Duration of Analysis Model Generation and Calibration

Step		Duration		
		P–C	MJPEG	WFS
model calibration (one-time effort)	functional simulation generation	$22\mathrm{s}$	$42\mathrm{s}$	$35\mathrm{s}$
	functional simulation	$0.2\mathrm{s}$	$3.6\mathrm{s}$	$2.4\mathrm{s}$
	synthesis (generation of binary)	$2\mathrm{s}$	4 s	$3\mathrm{s}$
	simulation on MPARM	$23\mathrm{s}$	$13550\mathrm{s}$	$740\mathrm{s}$
	log-file analysis and back-annotation	1 s	$12\mathrm{s}$	$3\mathrm{s}$
model generation		1 s	1 s	$1\mathrm{s}$
performance analysis based on generated model		$0.2\mathrm{s}$	$2.5\mathrm{s}$	$1.4\mathrm{s}$

Kai.Huang@tum

39

Note: Measured on a 1.86 GHz Intel Pentium Mobile machine with 1 GB of RAM.



1/2/2014