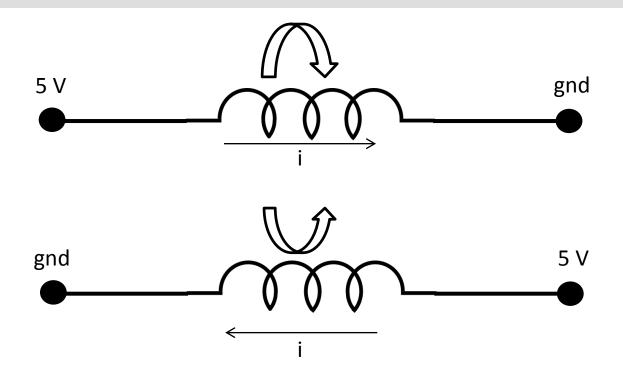




Introduction to H-Bridge



How does a motor turn?



 If you want to change the direction of the rotation, change the direction of current flow



How much current does a motor need?



- Your nano board works @ 5 V, 0.5 Ams AT MOST
- Depending on the application, motors need huge amount of voltage and current





How much current does a motor need?

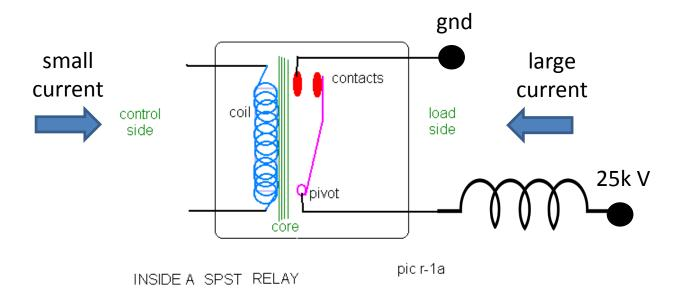
- Can I connect my Nano board to 25K Volts?
- Yes you can
 - Please inform me before doing it, I will run away from you as far as possible

- You should use electric switch
 - Relay
 - Transistor/h-Bridge





Relay: Electro mechanical switch

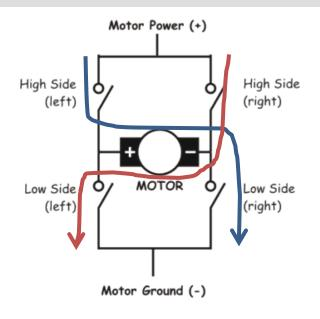


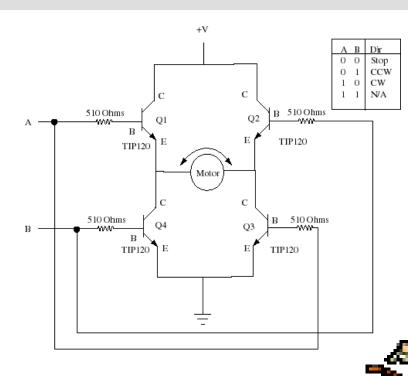
- The small current flowing from coil creates electro-magnetic force which attracts the pivoted contact and circuit is closed on the large current side
 - Provides isolation
 - Slow reaction due to mechanical motion





H-Bridge





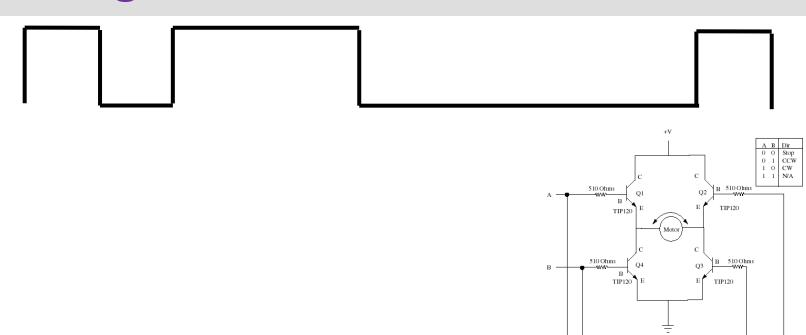
Drive signal A & B from your Nano by

- Transistor is an electronic switch
- \circ What happens if A = 1, B = 1 and V = 25 K?





H-Bridge




- A & B must be driven by square wave pulses as shown above
 - O Have you seen such square wave before?



Component: H-bridge Circuit

L298 chip & Circuit









Driving Mode





Goals

- Forward
- Backward
- Rotate clockwise
- Rotate anticlockwise

Free running (Option)





Drive Forward

- All wheels
 - Same speed
 - Rotate forward





Drive Backward

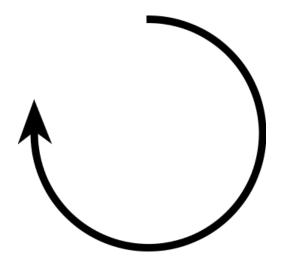
- All wheels
 - Same speed
 - Rotate backward





Rotate Clockwise

- The left wheel
 - Same speed
 - Rotate clockwise
- The right wheels
 - Same speed
 - Rotate anticlockwise



Rotate Anticlockwise

- Two left wheels
 - Same speed
 - Rotate anticlockwise
- Tow right wheels
 - Same speed
 - Rotate clockwise

