Industrial Embedded Systems - Design for Harsh Environment -

Dr. Alexander Walsch alexander.walsch@ge.com

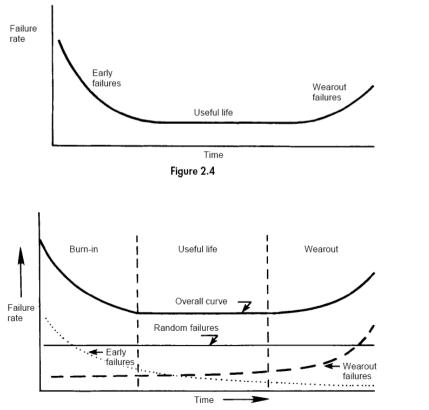
IN2244

Part IV – Reliability Quantification WS 2014/15 Technische Universität München

Failure Rate (Hardware)


Failure Rate

A time dependent measure of #failures/time. Commonly only random failures are considered. The symbol for failure rate is $\lambda(t)$. A failure rate is tied to a failure mode. This is a hardware related metric.



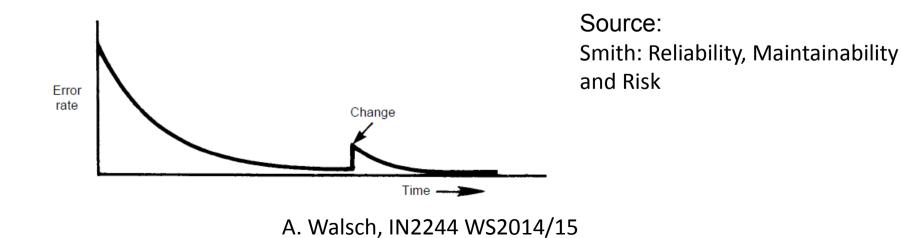
Source:

Smith: Reliability, Maintainability and Risk



Failure Rate (Software)

- A failure has been defined as deviation from the specification. This deviation can happen in two ways
 - Random (Hardware only) happen randomly in time. The rate is predictable (statistical quantification). Previous slide.
 - Systematic (Hardware and Software) linked to a certain cause (fault, defect, bug) which is present at time of commissioning They are not predictable. A rigorous design and qualification process must be applied.
 - On change (e.g. software update the error rate may increase)



Reliability

<u>Reliability</u>

Reliability of a system or component is defined to be the probability that a given system or component will perform a required function under specified conditions for a specified period of time.

- "probability of non-failure (survival) in a given period"
- Reliability of a system function is modeled as: $R(t)=e^{-\lambda t}$ if the failure rate is constant.
- λ is often expressed as failures per 10⁶ hours or FIT (failures per 10⁹ hours).
- If " λt " small then R(t) = 1 λt

Mean Time Between Failure (MTBF)

<u>MTBF</u>

Mean Time Between Failures (MTBF) is the average time a system will run between failures. The MTBF is usually expressed in hours.

Let us consider N items with k having failed at time t, T being the cumulative time.

$$N_{s}(t) = N - k ; number surviving at time t$$

$$R(t) = \frac{N_{s}(t)}{N}$$

$$T_{total} = \int_{0}^{\infty} N_{s}(t) dt$$

$$MTBF : \Theta = \int_{0}^{\infty} \frac{N_{s}(t)}{N} dt = \int_{0}^{\infty} R(t) dt = \int_{0}^{\infty} e^{-\lambda t} dt$$

$$\Theta = \lambda^{-1}, \lambda = const. \text{ A. Walsch, IN2244 WS2014/15}$$

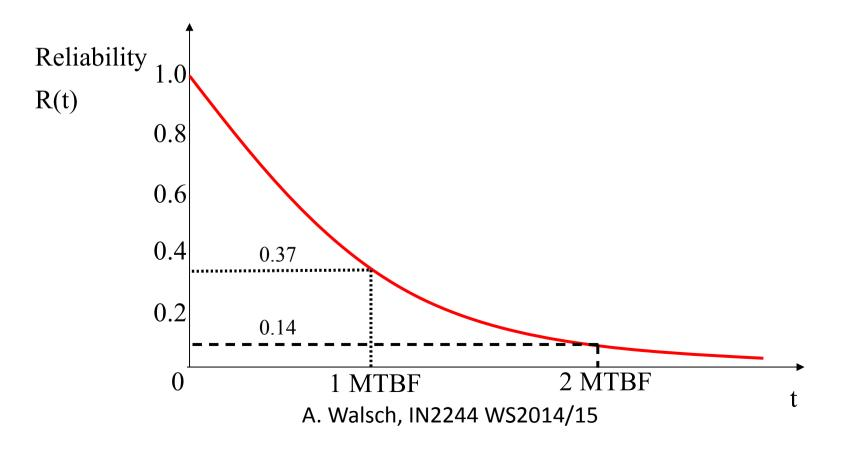
MTBF II

The observed MTBF (not all items have failed but k):

$$\hat{\Theta} = \frac{T}{k}$$
 T = total time, k = failed items (total N)

Relation between Reliability and MTBF

$$R(t) = e^{-\lambda t} = e^{-\frac{t}{\Theta}}$$
$$t = \Theta \Rightarrow R = e^{-1} \approx 0.37$$
$$t = 2\Theta \Rightarrow R = e^{-2} \approx 0.14$$



Failure Rate Example

A system (S) has 10 components. Each component does have a failure rate of 5 per 10⁶ hours (5000 FIT). Calculate the failure rate and MTBF of a function. Consider two cases:

- All components are required to perform the function (single point of failure).

- Each component performs a different function. Calculate the metrics for any of the functions.

We assume that there is only one failure mode for the component.

Failure Rate Example II

A) All components are required to perform the function (single point of failure)

 $\lambda_{c} = 5000 \text{ FIT}$ $\lambda_{function} = 10 * 5000 \text{ FIT} = 50000 \text{ FIT} (5 * 10^{-5} \text{ failures/hour})$ MTBF = 2000h

B) Each component performs a different function

 $\lambda_{C} = \lambda_{function} = 5000 \text{ FIT} = 5 * 10^{-6} \text{ failures/hour; MTBF} = 200000 \text{ h}$

MCU Example

Reliability Report - 2nd Quarter 2013 (CY)							Publish Date: 12	2 Sep, 2013	
Reliability Die Monitor :									Separate Process Description - Windows Internet Explorer
	Search by Device : G0 >>						Mttp://www.microchip.com/reliabilityreport/ProcessDescription.asp		
				OR					Dynamic Life Test
Search by Device Family :			: dsPIC33F	dsPIC33F					The Dynamic life test (DLT) also known as the High Temperature Operating Life (HTOL) is performed to determine the reliability of devices subjected to specific conditions over an extended periods of time. Devices are exercised at the
			OR						maximum data sheet operating voltage. In addition, an elevated temperature and functional signals are used to exercise the device in a manner similar to user
	Sea	rch by Process	:Select a Pro	ocess	•				systems. Devices are subjected to 150C for 96 hours (infant) and 408 hours (Long term). The actual failure rate experienced could be considerably less than the table to the subject of the subject to the subject in th
Reliability Package Monitor :									
	Sea	rch by Package	: QFN		•				
Dynamic Life Testing									
Stress Ter	mperature : 1	50 degrees C							
Derated Temperature : 55 degrees C									•
Activation Energy : 0.7 eV Acceleration Rate : 259									
Device	Report	96 Hours	96 Hours	408 Hours	408 Hours	Device	Total Life FIT Rate 60%	MTTF	
Device	Period	Fails	Sample	Fails	Sample	Hours	Confidence	(Years)	
	YTD-13	0	3,080	0	3,075	1,255,080	3	40,509	
dsPIC33F		1	6,158	0	6,141	2,507,160	3	36,665	
	CUM 09-13	0	26,163	4	24,947	10,295,112	2	58,143	
	QRT-13	0	1.680	0	1.675	683,880	5	22.073	

Mean Down Time (MDT)

<u>MDT</u>

Mean Down Time (MDT) is the average time a system is in a failed state and can not execute its function. MTBF can be understood as the mean up time.

<u>MTTR</u>

Mean Time to Repair (MTTR) is overlapping with MDT. Used for maintenance calculations. It can be visualized as the average time it takes (a technician) to repair the system such that it is up again. We will not use MTTR in this lecture anymore.

For software the equivalent would be the time it takes to make a modification (e.g. bug fix, update) and install the new software function.

Availability

<u>Availability</u>

Availability is the probability that a system is functioning at any time during its scheduled working period (in percent).

A =	up time	up time	<i>MTBF</i>
	total time	up time + down time	$-\overline{MTBF + MDT}$

Reliability vs. Availability:

Reliability is inherent to a function given its specified conditions (internal properties). Availability takes failure and repair into account (internal and external properties).

Unavailability Example

 $\lambda = 10^{-6}$ failures/hour ; MDT = 10h Unavailability = ?

Unavailability Example

 $\lambda = 10^{-6} \text{ failures/hour ; MDT} = 10h$ Unavailability = ? $U = \frac{down \, time}{total \, time} = \frac{MDT}{MTBF + MDT} \approx \lambda * MDT$ $\Rightarrow U = 10^{-5}$

The Bernoulli Experiment applied to Reliability

We have a total number of n identical components. For each component only two states are defined: "functioning" or "has failed". Both states have a certain probability assigned. The Bernoulli experiment gives us the probability of finding k (out of n) components in a functioning state.

We state:

```
P(functioning) + P (failed) = 1 ;
P(functioning) = p; P (failed) = q
```

The Bernoulli Experiment II

The probability of k functioning components out of n total is

$$P(n, p, k) = \binom{n}{k} p^{k} q^{n-k}$$

Now we need the probability that a system function (spread across k components or sub-functions) is working -> reliability ("probability of survival")

$$P(n, p, k) = \binom{n}{k} R^{k} (1-R)^{n-k}$$

is the probability of having k functioning components in an assembly of n total.

Series Reliability Calculation



All n components above need to work such that the series assembly (system) is functioning.

The probability of having n functioning blocks out of n total is $R_s = P(n, n, k) = {n \choose n} R^n (1-R)^{n-n} = R^n$ when using a Bernoulli experiment.

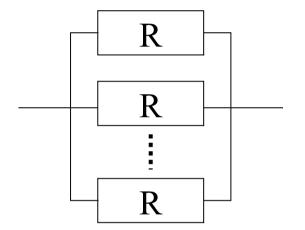
 $R_S = R * R * \dots * R = R^n$

when using the probability law for independent events.

Parallel Reliability Calculation - Full active Redundancy -

At least 1 component needs to be functioning in full active redundancy configuration.

Therefore, the assembly is working if n or (n-1) or ... or 1 component work.



n=2: 2 or 1 component must be functioning.

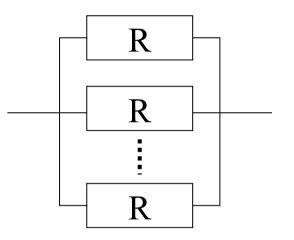
$$R_{s} = \binom{2}{2} R^{2} (1-R)^{0} + \binom{2}{1} R^{1} (1-R)^{1} = 2R - R^{2} = R(2-R) > R$$
n=n:

$$R_{s} = \binom{n}{n} R^{n} (1-R)^{0} + \dots + \binom{n}{1} R^{1} (1-R)^{n-1} = 1 - (1-R)^{n}$$

Parallel Reliability Calculation - Partial active Redundancy -

At least m components need to be functioning in partial active redundancy configuration.

Therefore, the assembly is working if n or (n-1) or ... or m components work.



n=3: m = 2 (2003, spoken "two out of three")

$$R_{S} = {3 \choose 3} R^{3} (1-R)^{0} + {3 \choose 2} R^{1} (1-R)^{1} = 3R^{2} - 2R^{3}$$

n=N, m = M: (MooN, spoken "M out of N")

$$R_{S} = \binom{n}{n} R^{n} (1-R)^{0} + \dots + \binom{n}{m} R^{m} (1-R)^{n-m}$$

A. Walsch, IN2244 WS2014/15

Replication and Diversity - Avoidance of Common Cause Faults -

Replication:

identical copy of the original function (identical in specification for all phases of development and in implementation)

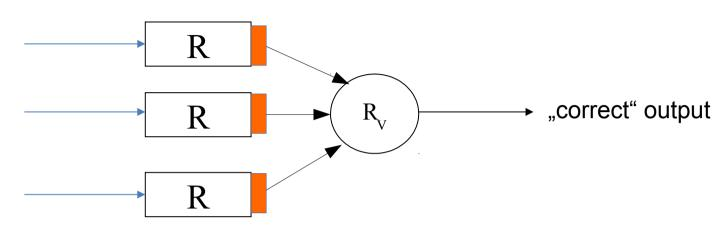
Diversity: different copy of the original function (differences in specification and implementation – same interface to caller, same functional semantics – different behavioral semantics)

 From DO-178B (multiple dissimilar software, n-version programming): different programming languages, different compilers, dissimilar processor, different teams, different linkers and loaders, different design standards)

R1

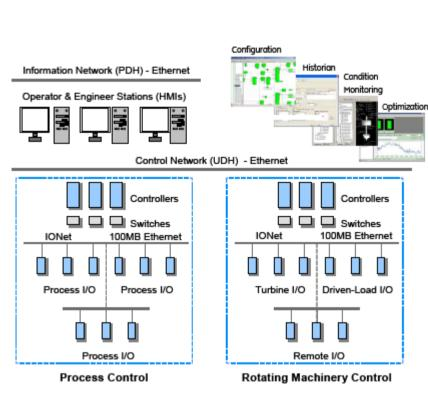
R2

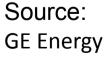
Partial Active Redundancy Example - 2003 Majority Voter -



- Three inputs, one output: Triple Modular Redundancy (TMR)
- Input stages have reliability R, Voter and output stage have reliability $\rm R_{\rm v}$
- One unit may fail but no more (partial redundancy)
- Reliability: $R_s = 3R^2 2R^3 = R(3R 2R^2) > R?$
- Adjudication method: majority, median, consensus

Partial Active Redundancy Example - 2003 Majority Voter -



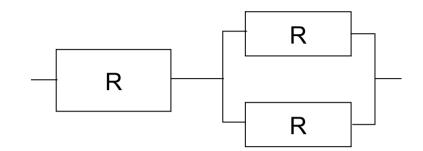






A. Walsch, IN2244 WS2014/15

Complex Configuration Example

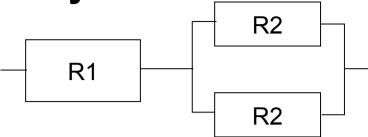


Calculate the MTBF of this system (S) made of identical components assuming constant failure rate and full active redundancy.

$$R_{S} = R(2R - R^{2}) = 2e^{-2\lambda t} - e^{-3\lambda t}$$
$$\Theta = \int_{0}^{\infty} 2e^{-2\lambda t} - e^{-3\lambda t} dt = \dots = \frac{2}{3\lambda}$$

A. Walsch, IN2244 WS2014/15

Software Reliability



Definition:

Probability of failure-free software operation for a specified period of time in a specified environment (from "Standard Glossary of Software Engineering Terminology" STD-729-1991, ANSI/IEEE 1991)

Four Methods:

- Fault Prevention: avoid by construction (development: left wing of Vmodel)
- Fault Removal: detect by verification and validation (development: right wing of V-model)
- Fault Tolerance: provide service despite fault (operation)
- Fault Forecasting: estimate faults/failures by evaluation (future)