Industrial Embedded Systems - Design for Harsh Environment -

Dr. Alexander Walsch alexander.walsch@ge.com

IN2244

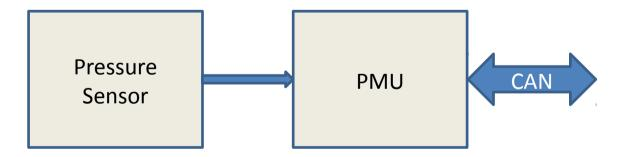
Part IX

WS 2014/15

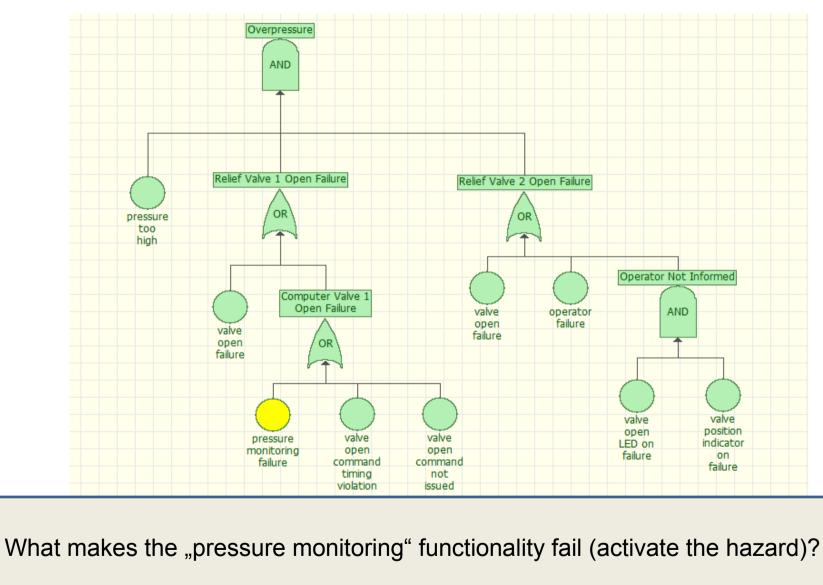
Technische Universität München

Case Study

An electronics component that measures pressure in an industrial environment is to be developed. It connects to our series of 4-20 mA pressure sensors, does a temperature compensation, and communicates the value via a CAN interface. We are part of the development team that designs this component (ME, EE, CS). The component is referred to as PMU (Pressure Measurement Unit).



Preliminary Hazard Analysis (FTA)



PHA (FMEA)

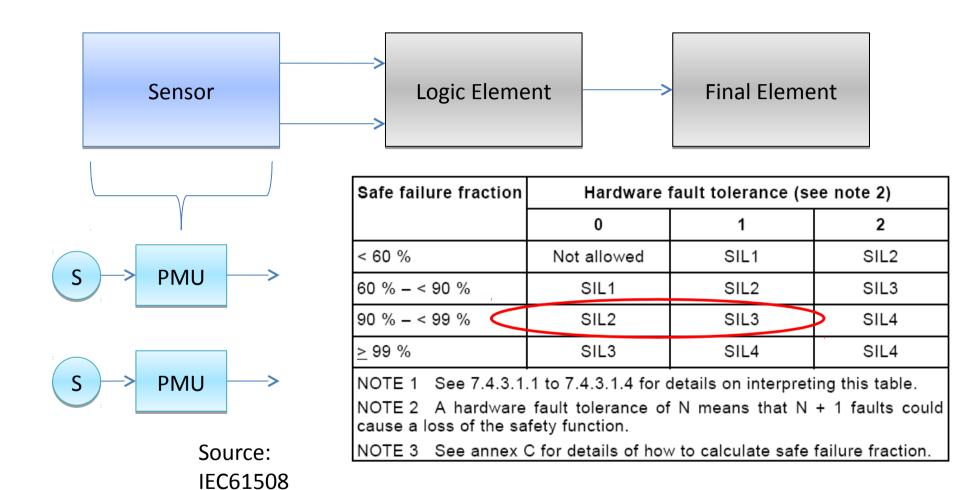
function (activates hazard)	potential failure (e.g. its state)	effect of failure (e.g. its consequence)	cause	preventive measures
Pressure monitoring	PMU HW			
	PMU SW			
	Timing			
	Input <u>failure</u>			
	Output <u>failure</u>			
	Configuration (limits)			

What makes the "pressure monitoring" functionality fail (activate the hazard)?

PMU Customer Requirements

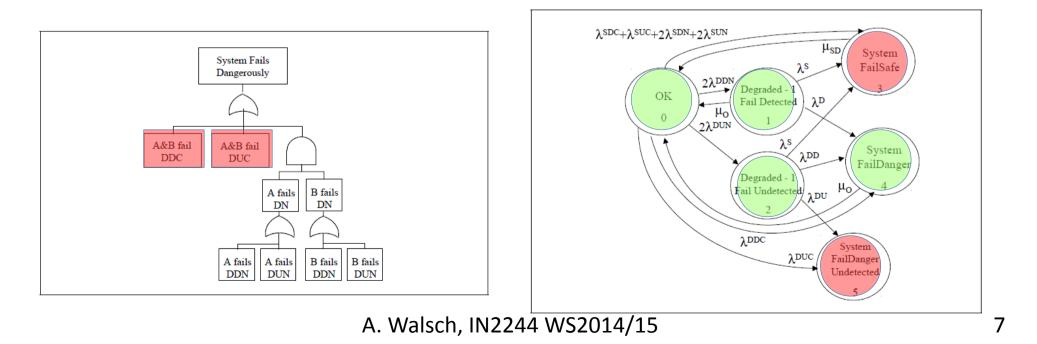
- Material cost < \$50 per PMU includes software royalties
- Standard/Certification: IEC61508 SIL3 in 1002 architecture
- PIC uC preferred
- Application area: process industry (O&G, power plants, ...)

Safety Function Integrity



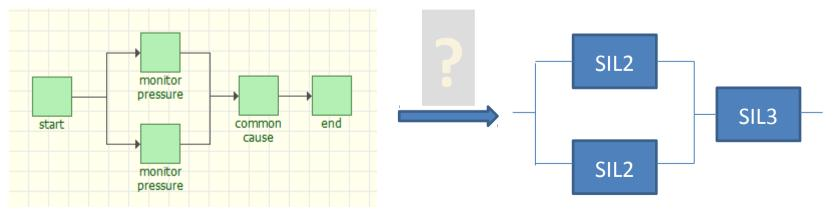
Safety Function Integrity Modelling

- Both channels need to fail dangerously in order to enter a hazardous application system state.
- However, for continous mode safety functions a difference in output will trigger a decision (e.g shutdown) at a higher control system layer.



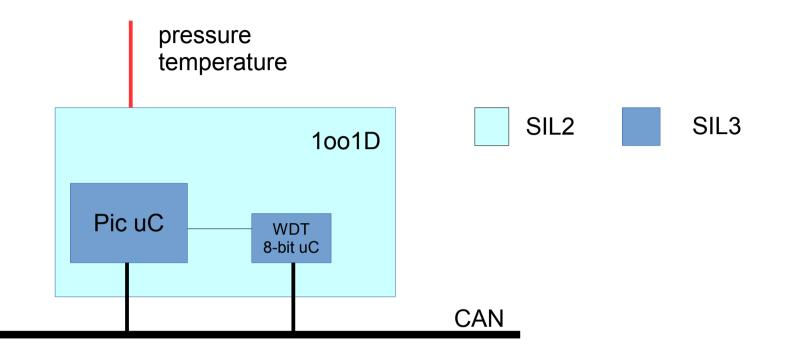
Software Requirements

- How can we include software failures into our model? We can not really but we can state the following:
- The systematic capability needs to match the SIL claimed for a safety function.



A. Walsch, IN2244 WS2014/15


Architecture Single Channel



How do we address SIL2 (HW), SIL3(SW) for a single channel?

A. Walsch, IN2244 WS2014/15

QFD



Relate (ambiguous) customer requirements to (precise) technical requirements.

Technical Requirements

- A 1001D architecture for a single channel would meet the SIL2 requirement.
 - PIC uC + additional diagnostic circuit (e.g. 8-bit uC with CAN)
- SIL3 for software is required (common cause failure).
- SFF = 90% < 99% (determines what diagnostics we need HW/SW)
- Process safety time: the deadline on reporting internal or external faults to prevent hazardous states (HW faults) and normal operation \rightarrow e.g. 3 seconds

Software: Design FMEA

function	potential failure (e.g. its state)	effect of failure (e.g. its consequence)	cause	preventive measures	IEC 61508 techniques
CPU	register failure				
	execution failure				
	address calculation failure				
	program counter failure				
	stack pointer failure				
	•				

How can the HW fail (DC calculation)? How can the SW fail?

Summary

