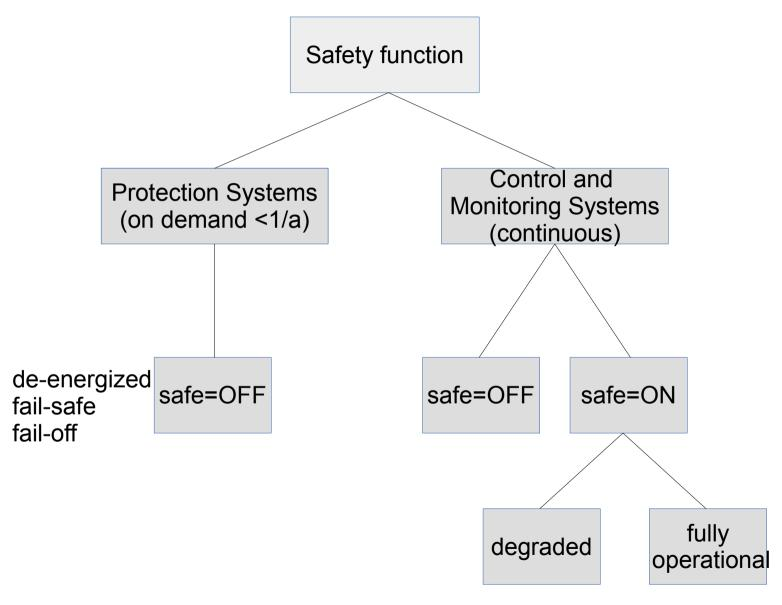
## Industrial Embedded Systems - Design for Harsh Environment -

Dr. Alexander Walsch alexander.walsch@ge.com IN2244 Part VI – Safety Architectures WS 2015/16

Technische Universität München

#### Fail-safe and Fail-operational Systems

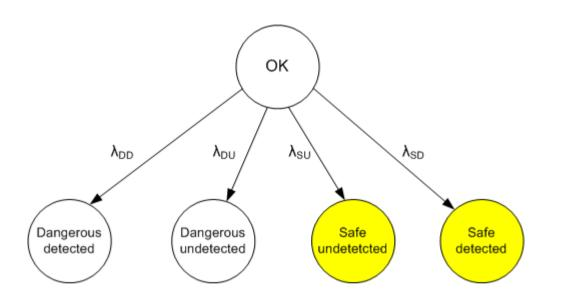


#### **Architecture Constraints**

0 Not allowed SIL1	1 SIL1 SIL2	2 SIL2 SIL3		
SIL1	SIL2	SII 3		
		0120		
SIL2	SIL3	SIL4		
SIL3	SIL4	SIL4		
NOTE 1 See 7.4.3.1.1 to 7.4.3.1.4 for details on interpreting this table. NOTE 2 A hardware fault tolerance of N means that N + 1 faults could cause a loss of the safety function.				
a	SIL3 to 7.4.3.1.4 for o nult tolerance of ty function.	SIL3 SIL4 to 7.4.3.1.4 for details on interpret oult tolerance of N means that N ty function.	SIL3SIL4SIL4to 7.4.3.1.4 for details on interpreting this table.nult tolerance of N means that N + 1 faults could	

- Besides providing a specific quality (failure rate) a safety function must be hosted by a specific architecture in context of IEC 61508
- Besides architecture constraints also specific fault detection mechanisms must be realized by the final design. This is expressed by the safe failure fraction (SFF)

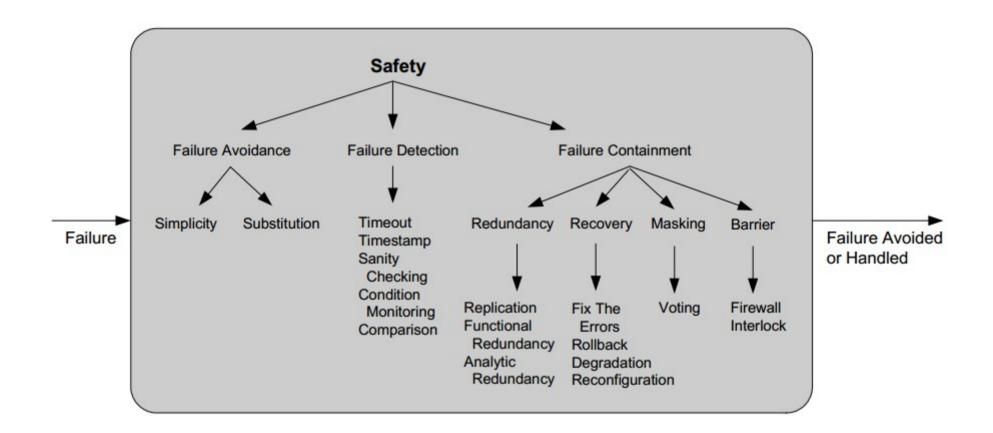
#### Safe Failure Fraction (SFF)



 Failure (this is the same failure rate as in the reliability lecture) can happen in a safe or dangerous way.

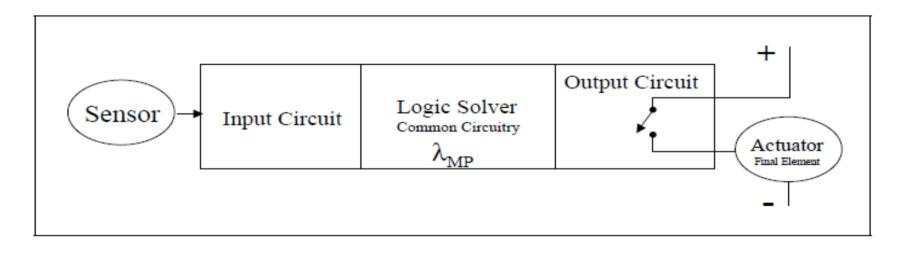
• 
$$SFF = 1 - \frac{\lambda_{du}}{\lambda_{total}}; \lambda_{total} = \lambda_{du} + \lambda_{dd} \lambda_{su} + \lambda_{sd}$$

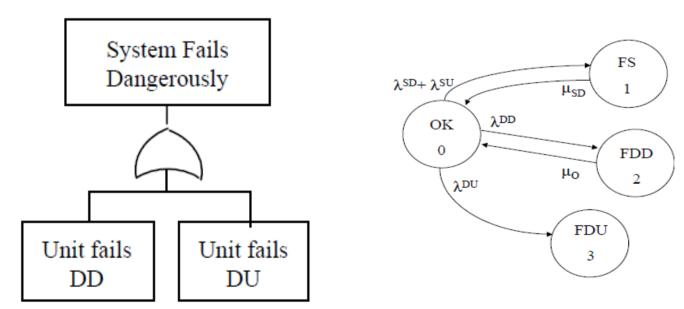
#### **Failure Mitigation**



Source: Wu, Kelly: Safety Tactics for Software Architecture Design

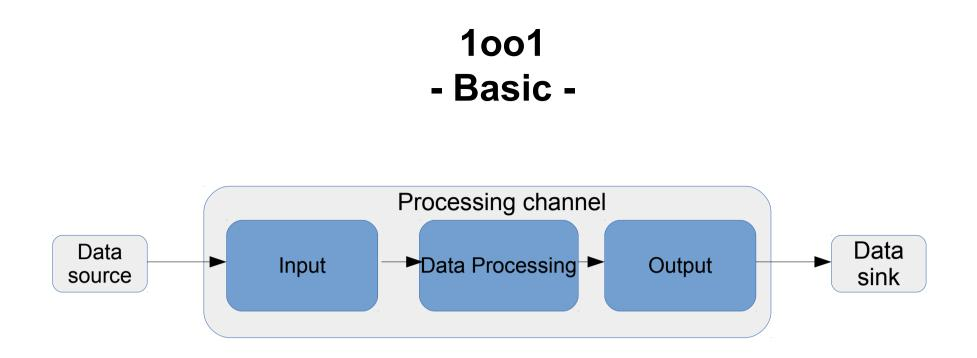
#### **One Channel - 1001 System**





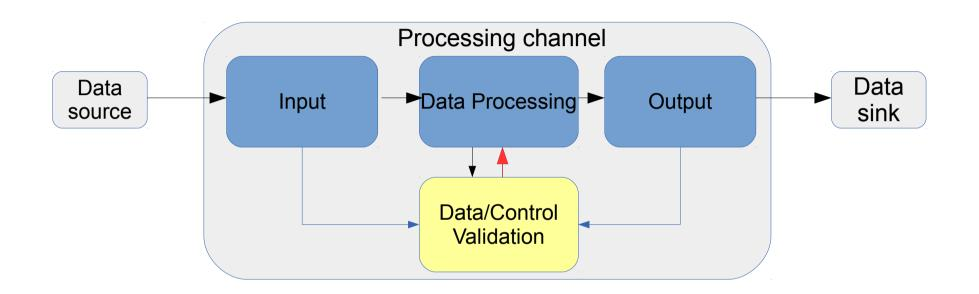
Source:

Goble, Safety instrumented systems verification: practical probabilistic calculation



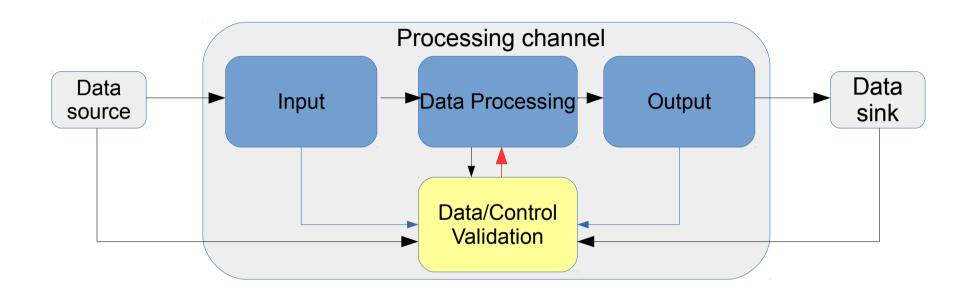
- Reliability (random faults): see previous calculations
- Reliability (systematic faults): highly affected
- Safety: 1001 architecture, not used

#### 1001 - self-monitoring -



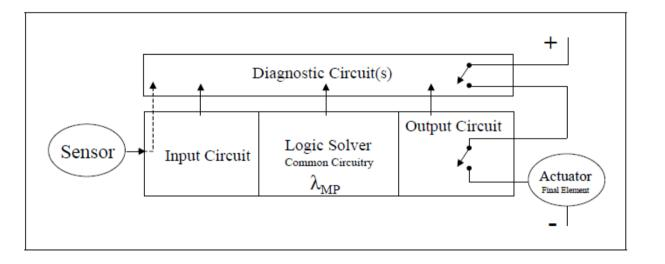
- Provides data and control flow checks (sanity checks)
  - Internal watchdog, acceptance tests by limits, etc.
- Use: not used in safety-related applications, reliability increase (depends on application)

# 1001 - condition-monitoring -

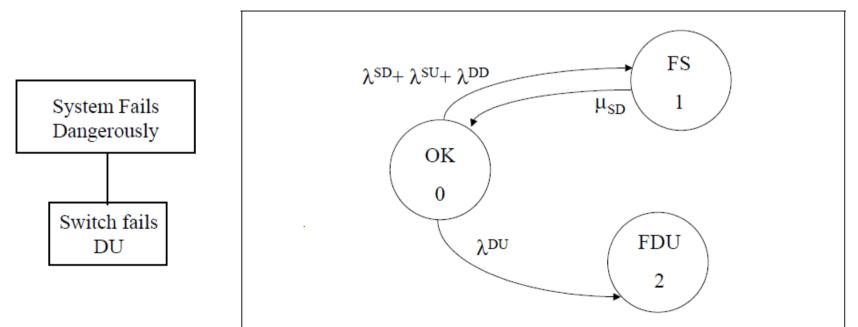


- Provides additional checks on input and/or output
- Use: not used in safety-related applications, reliability increase (depends on application)
- More expensive since additional hardware needed

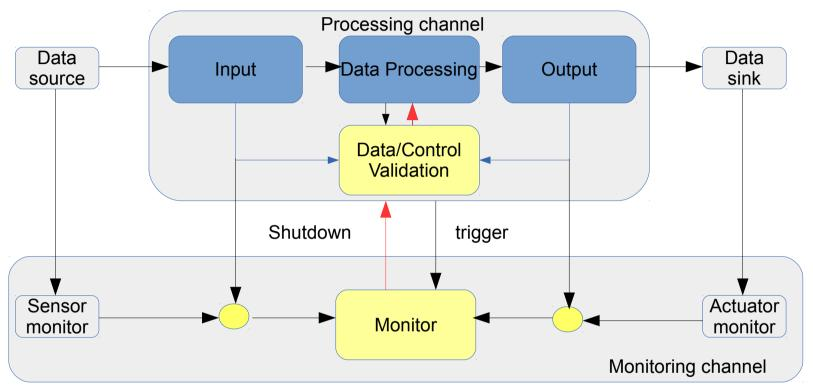
#### **One Channel - 1001D System**



Source: Goble, Safety instrumented systems verification: practical probabilistic calculation

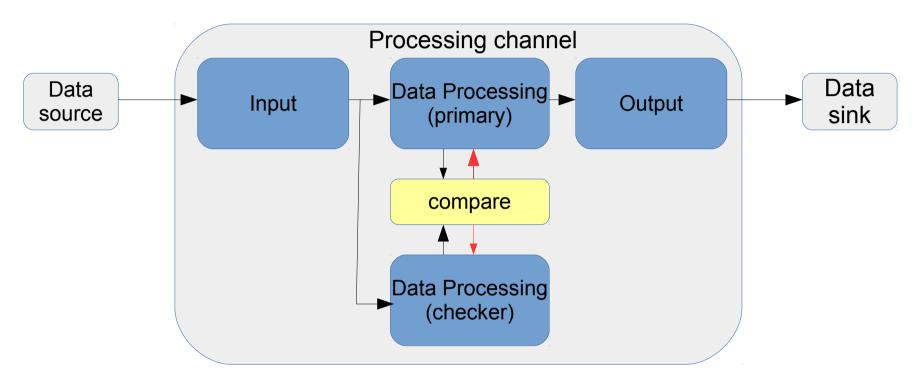


### 1001D - external monitor -



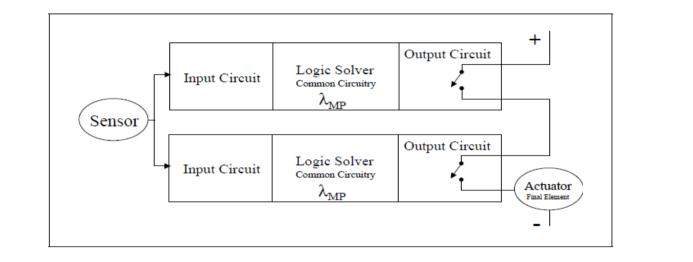
- Provides data and control flow checks (sanity checks and/or condition monitoring)
  - External watchdog, acceptance tests by limits, etc.
- Use: up to SIL2

### 1oo1D - lock-step -

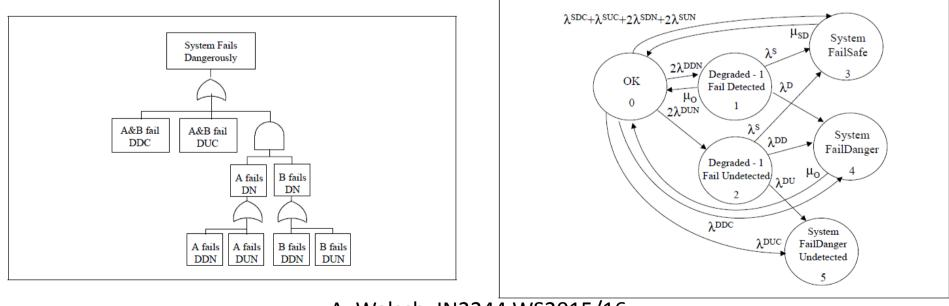


- Provides data and control flow checks in hardware (parallel execution with time shift, layout diversity)
- Use: up to SIL3

#### **Dual Channel - 1002 System**

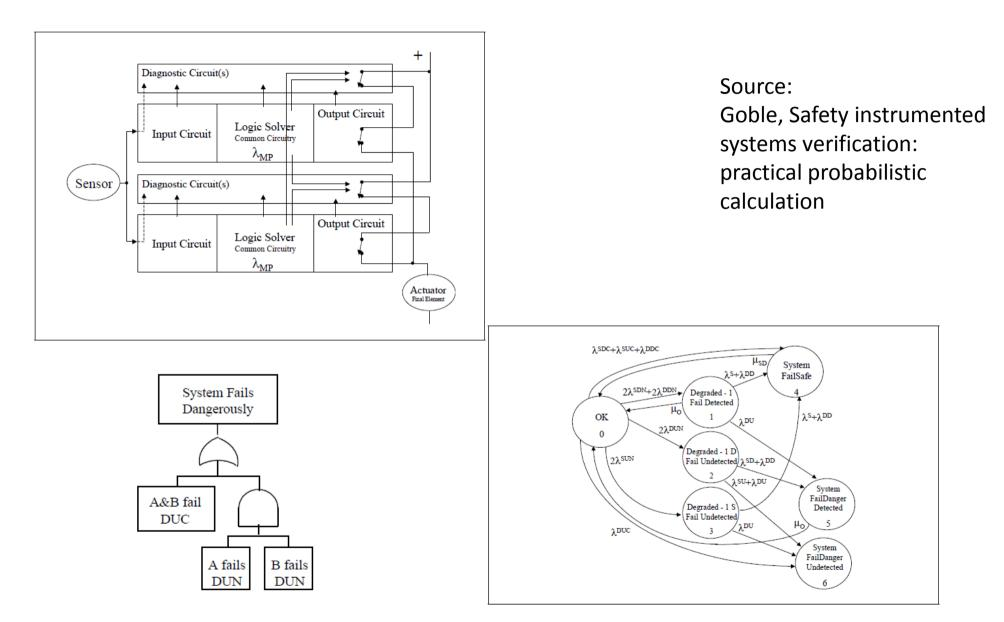


Source: Goble, Safety instrumented systems verification: practical probabilistic calculation

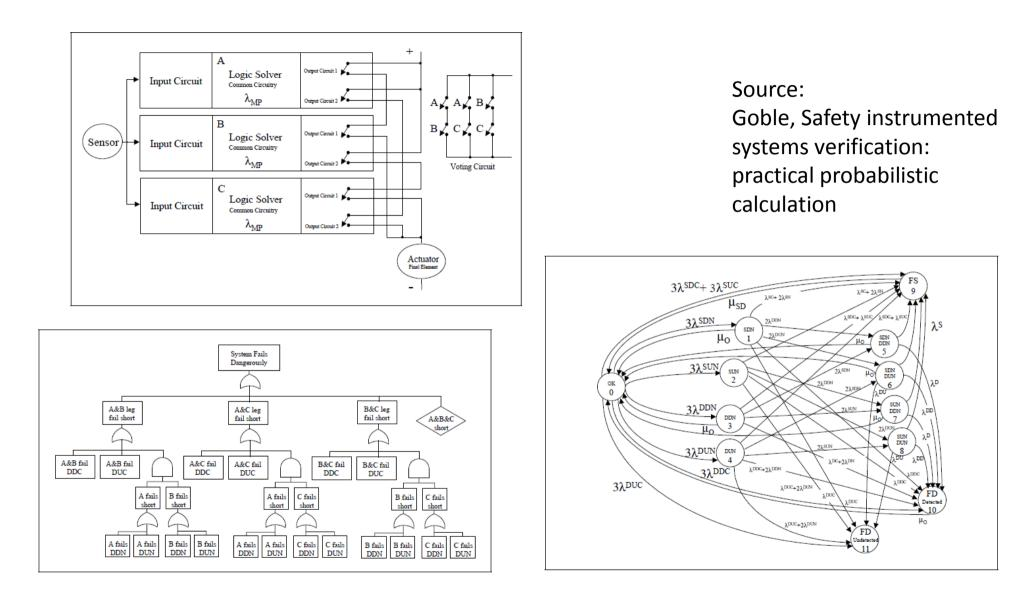


A. Walsch, IN2244 WS2015/16

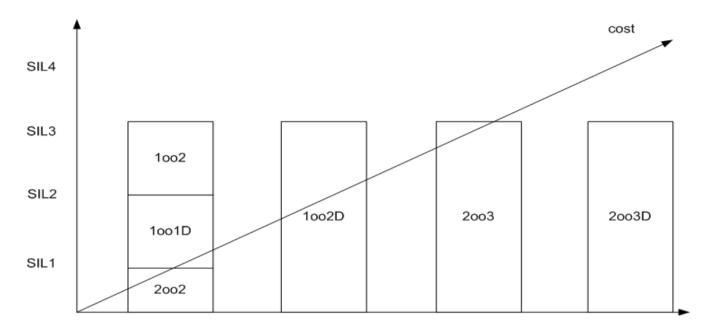
#### **Dual Channel - 1002D System**



#### 2003 System



#### **Architectures and Cost**



availability

Architecture	Number of units	Output Switches	Objective
1001	1	1	Base unit
1002	2	2	High Safety
2002	2	2	Maintain output
1001D	1	2	High Safety
2003	3	6	Safety and Availability
2002D	2	4	Safety and Availability
1002D	2	4	Safety and Availability – biased toward Safety

Source: Goble, Safety instrumented systems verification: practical probabilistic calculation

### **Systematic Failures**

- Architecture: common cause failures, dependency failures
  - Freedom from interference
  - · Look at common cause failures in previous Markov diagrams
- Software: SIL for software renamed to systematic capability (SC) in IEC61508 Edition 2.0
  - SC N supports a safety function of SIL N